Texas Lottery Commission



Annual Financial Report for the Year Ended August 31, 2009 and Independent Auditors' Report

TEXAS LOTTERY COMMISSION

TABLE OF CONTENTS

Page	No.

Letter of Transmittal 1
FINANCIAL SECTION
Independent Auditors' Report5Management's Discussion and Analysis7
Basic Financial Statements:
Government-wide Statements of Net Assets, August 31, 2009 and 200817
Government-wide Statements of Activities for the Fiscal Years Ended
August 31, 2009 and 2008
Fund Financial Statements:
Balance Sheets - Governmental Funds, August 31, 2009 and 2008
Governmental Activities, August 31, 2009
Statements of Revenues, Expenditures, and Changes in Fund Balances
- Governmental Funds for Fiscal Years Ended August 31, 2009 and 2008
Reconciliation of Changes in Fund Balances of Governmental Funds to
Changes in Net Assets of Governmental Activities for the Fiscal Year
Ended August 31, 2009
Statements of Net Assets - Proprietary Funds, August 31, 2009 and 200825
Statements of Revenues, Expenses, and Changes in Net Assets
- Proprietary Funds, for the Fiscal Years Ended August 31, 2009 and 200826
Statements of Cash Flows - Proprietary Funds, for the Fiscal Years
Ended August 31, 2009 and 2008
Statements of Fiduciary Assets and Liabilities-Fiduciary Funds, August 31, 2009 and 2008
Notes to the Basic Financial Statements
Notes to the Basic Philaterial Statements
Required Supplementary Information other than MD&A
Budgetary Comparison Schedule - General Fund, for the Fiscal Year
Ended August 31, 2009
Note to the Required Supplementary Information - Budgetary Reporting for the Fiscal Year
Ended August 31, 2009
Other Supelan entern Information Combining Financial Statement
Other Supplementary Information-Combining Financial Statement Combining Statement of Changes in Assets and Liabilities
- Agency Funds, for the Fiscal Year Ended August 31, 2009
- Agency Funds, for the Fiscal Teal Ended August 51, 2009
Compliance Section
Report on Internal Control Over Financial Reporting and on Compliance and Other
Matters Based on an Audit of Financial Statements Performed in Accordance
with Government Auditing Standards65

This page intentionally left blank.

Mary Ann Williamson Chairman

David J. Schenck Commissioner

J. Winston Krause Commissioner



TEXAS LOTTERY COMMISSION

Gary Grief, Deputy Executive Director

Philip D. Sanderson, Charitable Bingo Operations Director

December 18, 2009

Honorable Rick Perry, Governor Honorable Susan B. Combs, Texas Comptroller John O'Brien, Director, Legislative Budget Board John Keel, CPA, State Auditor

Lady and Gentlemen:

We are pleased to submit the Annual Financial Report of the Texas Lottery Commission for the year ended August 31, 2009, in compliance with TEX.GOV'T CODE ANN §2101.011 and in accordance with the requirements established by the Comptroller of Public Accounts.

The accompanying annual financial report has been prepared in accordance with GAAP reporting requirements. The financial report has been audited by an independent Auditor as required by statute.

Please replace the report delivered to you on Wednesday, December 16, 2009 with this report. Page 5 of the report has been revised by our Independent Audit Firm.

If you have any questions, please contact Kathy Pyka, Controller, at 344-5410.

Sincerely,

Gary Grief **D**eputy Executive Director

P.O. Box 16630 • Austin, Texas 78761-6630 Phone (512) 344-5000 • FAX (512) 478-3682 • Bingo FAX (512) 344-5142 www.txlottery.org • www.txbingo.org This page intentionally left blank.

$Financial \ Section$

This page intentionally left blank.



MAXWELL LOCKE & RITTER LLP Accountants and Consultants An Affiliate of CPAmerica International 401 Congress Avenue, Suite 1100 Austin, Texas 78701 Tel (512) 370 3200 fax (512) 370 3250 www.mlrpc.com

INDEPENDENT AUDITORS' REPORT

To the Board of Commissioners of the Texas Lottery Commission:

We have audited the accompanying financial statements of the governmental activities, the business-type activities, each major fund, and the aggregate remaining fund information of the Texas Lottery Commission (the "Commission"), an agency of the State of Texas, as of and for the year ended August 31, 2009, which collectively comprise the Commission's basic financial statements as listed in the table of contents. These financial statements are the responsibility of the Commission's management. Our responsibility is to express opinions on these financial statements based on our audit. The prior year summarized comparative information has been derived from the Commission's 2008 financial statements and in our report dated December 19, 2008, we expressed unqualified opinions on the respective financial statements of the governmental activities, the business-type activities, each major fund, and the aggregate remaining fund information.

We conducted our audit in accordance with auditing standards generally accepted in the United States of America and the standards applicable to financial audits contained in *Government Auditing Standards*, issued by the Comptroller General of the United States. Those standards require that we plan and perform the audit to obtain reasonable assurance about whether the financial statements are free of material misstatement. An audit includes examining, on a test basis, evidence supporting the amounts and disclosures in the financial statements. An audit also includes assessing the accounting principles used and the significant estimates made by management, as well as evaluating the overall financial statement presentation. We believe that our audit provides a reasonable basis for our opinions.

In our opinion, the financial statements referred to above present fairly, in all material respects, the respective financial position of the governmental activities, the business-type activities, each major fund, and the aggregate remaining fund information of the Commission as of August 31, 2009, and the respective changes in financial position, and, where applicable, cash flows thereof for the year then ended in conformity with accounting principles generally accepted in the United States of America.

As discussed in Note 10 to the financial statements, the 2008 financial statements have been restated to correct a misstatement.

Affiliated Companies ML&R PERSONNEL SOLUTIONS LLC "The Resource for Direct Hire & Project Staffing"

ML&R WEALTH MANAGEMENT LLC* "A Registered Investment Advisor" * This firm is not a CPA firm In accordance with *Government Auditing Standards*, we have also issued our report dated December 15, 2009, on our consideration of the Commission's internal control over financial reporting and on our tests of its compliance with certain provisions of laws, regulations, contracts, and grant agreements and other matters. The purpose of that report is to describe the scope of our testing of internal control over financial reporting and compliance and the results of that testing, and not to provide an opinion on the internal control over financial reporting or on compliance. That report is an integral part of an audit performed in accordance with *Government Auditing Standards* and should be considered in assessing the results of our audit.

The management's discussion and analysis and budgetary comparison information on pages 7 through 14 and 57 through 58, respectively, are not a required part of the basic financial statements but are supplementary information required by accounting principles generally accepted in the United States of America. We have applied certain limited procedures, which consisted principally of inquiries of management regarding the methods of measurement and presentation of the required supplementary information. However, we did not audit the information and express no opinion on it.

Our audit was conducted for the purpose of forming opinions on the financial statements that collectively comprise the Commission's basic financial statements. The combining financial statement is presented for purposes of additional analysis and is not a required part of the basic financial statements. The combining financial statement has been subjected to the auditing procedures applied in the audit of the basic financial statements and, in our opinion, is fairly stated in all material respects in relation to the basic financial statements taken as a whole.

maxwell Joche+ Ritter LLP December 15, 2009

Texas Lottery Commission Management's Discussion and Analysis For the Year Ended August 31, 2009 (Unaudited)

This section of the Texas Lottery Commission's (Commission) annual financial report presents a comparative discussion and analysis of the Commission's financial performance for the fiscal year ended August 31, 2009, with summarized comparative totals for the year ended August 31, 2008. This analysis is to be considered in conjunction with the transmittal letter at the front of this report and the Commission's basic financial statements to provide an objective analysis of the Commission's financial activities based on facts, decisions, and conditions currently facing management.

Financial Highlights

Government-wide:

• The assets of the Commission exceeded its liabilities at the close of fiscal year 2009 by \$71.5 million (reported as *net assets*), a decrease of \$14.9 million from the previous fiscal year.

Fund Level:

- As of the close of fiscal year 2009, the Commission's governmental funds reported a combined ending fund balance of \$.7 million, of which \$.01 million is reserved fund balance and \$.7 million is *unreserved fund balance*. This amount in fund balance reflects an increase of \$.04 million from fiscal year 2008.
- The proprietary funds reported net assets at year-end 2009 of \$71.1 million, a decrease of \$15.0 million during the year.

More detailed information regarding these activities and funds begins on page 20.

Understanding the Commission's Financial Statements

This discussion and analysis is an introduction to the Commission's basic financial statements, which are comprised of three components: 1) government-wide financial statements, 2) fund financial statements, and 3) notes to the basic financial statements. This report also contains other supplementary information in addition to the basic financial statements.

Government-wide Statements (Reporting the Commission as a whole)

The Statement of Net Assets and the Statement of Activities are two financial statements that report information about the Commission, as a whole, and about its activities that should help answer this question: Is the Commission more (or less) effective in achieving its defined objective? These statements include all non-fiduciary assets and liabilities using the accrual basis of accounting. The current fiscal year's revenues and expenses are taken into account regardless of when cash is received or paid.

The Statement of Net Assets on page 17 presents all of the Commission's assets and liabilities, with the difference between the two reported as "net assets". Over time, increases and decreases in net assets measure whether the Commission's financial position is improving or deteriorating.

The Statement of Activities on page 18 presents information showing how the Commission's net assets changed during fiscal year 2009. All changes in net assets are reported as soon as the underlying events giving rise to the change occur, regardless of the timing of related cash flows. Therefore, revenues and expenses are reported in these statements for some items that will result in changes in cash flows in future fiscal periods (e.g. earned but unused compensatory leave).

Both statements report two activities:

- *Governmental Activities* The Commission's Charitable Bingo Operations Division is reported under this category. Intergovernmental revenues and service fees are the only source of funding for these services.
- *Business-type Activities* The Commission's operations are accounted for under this category. Sales of lottery tickets and fees charged to retailers provide funding for the business-type activities. The primary focus of business-type activities is to generate revenue for the State's Foundation School Fund, rather than the change in net assets of the Commission.

This report includes two schedules (pages 21 and 23) that reconcile the amounts reported on the governmental fund financial statements (modified accrual accounting) with governmental activities (accrual accounting) on the appropriate government-wide statements. The following summarizes the impact of transitioning from modified accrual to full accrual accounting:

- Capital assets used in governmental activities are not reported on governmental fund statements.
- Unless due and payable, long-term liabilities such as compensated absences only appear as liabilities in the government-wide statements.
- Capital outlay spending results in capital assets on the government-wide statements, but are reported as expenditures on the governmental fund statements.
- Certain other outflows represent either increases or decreases in liabilities on the government-wide statements, but are reported as expenditures on the governmental fund statements.

The Notes to the Basic Financial Statements provide additional information that is essential to a full understanding of the data provided in the government-wide and fund financial statements. The notes can be found beginning on page 35 of this report.

Fund Financial Statements (Reporting the Commission's Major Funds)

Because the Commission operates with few funds, management determined that, for fair presentation, all funds except for the fiduciary funds would be considered major. The fund financial statements begin on page 20 and provide detailed information about all the individual funds. A fund is a fiscal and accounting entity with a self-balancing set of accounts that the Commission uses to keep track of specific sources of funding and spending for a particular purpose. The Commission's funds are divided into three categories: governmental, proprietary, and fiduciary; and use different accounting methods.

- *Governmental funds* The Commission's Charitable Bingo Operations Division and its services are reported in the governmental funds, which focus on how money flows into and out of those funds and the balances left at year-end that are available for future spending. The governmental fund financial statements provide a detailed short-term view of the Commission's Charitable Bingo Operation Division operations and the basic services it provides. Governmental fund information helps determine whether there are more or fewer financial resources that can be spent in the near future to finance Charitable Bingo programs. These funds are reported using modified accrual accounting, which measures cash and all other financial assets that can readily be converted to cash. Governmental funds include the General Fund and the General Fund Consolidated Account.
- *Proprietary funds* Proprietary funds utilize accrual accounting the same method used by private sector businesses. There are two types of proprietary funds. Enterprise funds report activities that

provide supplies and services to the general public. Internal service funds report activities that provide supplies and services for the government's other programs and activities. The Commission records all transactions related to the operation of the State Lottery and its investment activities in Enterprise Funds.

• *Fiduciary funds* – The Commission acts as a trustee or fiduciary for its Employee Savings Bond Account, Direct Deposit Correction Account and Suspense Fund. The Commission's fiduciary activities are reported in separate Statements of Fiduciary Assets and Liabilities and Changes in Fiduciary Net Assets beginning on page 31, and 61 and 62, respectively. These funds, which include agency funds, are reported using accrual accounting. The government-wide statements exclude fiduciary fund activities and balances because these assets are restricted in purpose and do not represent discretionary assets of the Commission to finance its operations.

Additional Required Supplementary Information

Following the basic financial statements is additional Required Supplementary Information that further explains and supports the information in the financial statements. The Required Supplementary Information includes a budgetary comparison schedule reconciling the statutory and generally accepted accounting principles (GAAP) fund balances at fiscal year-end for the General Fund.

Financial Analysis of the Government as a Whole

	Government	al A	ctivities_	Business-Type Activities				Totals			
	2009		2008		2009	-	2008		2009		2008
Current and Other Non-current Assets	\$ 0.91	\$	0.87	\$	1,428.36	\$	1,521.64	\$	1,429.27	\$	1,522.51
Capital Assets	-		-		0.76		0.79		0.76		0.79
Totals Assets	0.91		0.87		1,429.12		1,522.43		1,430.03		1,523.30
Long-term Liabilities	0.12		0.11		990.45		1,063.52		990.57		1,063.63
Other Liabilities, As Restated	0.39		0.36		367.52		372.81		367.91		373.18
Total Liabilities	 0.51		0.48		1,357.97		1,436.33		1,358.48		1,436.81
Net Assets:											
Invested in Capital Assets,											
Net of Related Debt	-		-		0.76		0.79		0.76		0.79
Restricted	-		-		5.00		13.74		5.00		13.74
Unrestricted, As Restated	 0.40		0.39		65.38		71.57		65.78		71.96
Total Net Assets	0.40		0.39		71.14		86.10		71.54		86.49

Statement of Net Assets (in millions)

The largest component – 92% of the Commission's net assets - is comprised of **unrestricted net assets** of 65.8 million, which may be used at the Commission's discretion, but often have limitations on use based on State statutes. **Restricted net assets** are the next largest component, comprising 7%. These net assets represent resources that are subject to external restrictions, constitutional provisions, or enabling legislation on how they can be used. The remaining portion represents the amount invested in capital assets, net of related debt. The Commission uses these capital assets to provide services; consequently, these assets are *not* available for future spending.

The majority of the Commission's assets consist of cash, cash equivalents and investments used to fund future installment payments. At August 31, 2009, the Commission's assets included \$123.8 million in cash and cash equivalents as compared with \$169.9 million at August 31, 2008. The Commission's short and long-term investments approximated \$1,236.5 and \$1,301.5 million, respectively, at August 31, 2009 and 2008.

The Commission's liabilities included at the balance sheet date are amounts owed to the State's Foundation School Fund for unspent administrative funds and August accrued sales for fiscal year 2009, and to the Treasury Trust Company for investment purchases, vendor payables, and prize payment obligations. The amount due to the Foundation School Fund was approximately \$14.1 million at August 31, 2009, as compared with \$15.1 million at August 31, 2008. The amount due to the Comptroller of Public Accounts for unclaimed prizes was \$62.7 million at August 31, 2009, as compared with \$54.1 million at August 31, 2008. The amount due to the Treasury Trust Company was \$34.4 million at August 31, 2008. Prize obligations, made up largely of instant ticket games and *Lotto Texas* installment payments, were \$1,290.7 million and \$1,360.2 million at August 31, 2009 and 2008, respectively. Vendor payables were \$28.9 million at August 31, 2009, as compared to \$17.6 million at August 31, 2008. Other payable balances totaled \$38.9 million and \$24.6 million, at August 31, 2009 and 2008, respectively.

The majority of the Commission's assets represent current resources necessary to pay the current liabilities owed to vendors, prizewinners, and ultimately the State's Foundation School Fund.

	5			0					/		
	Go	vernmenta	l Activities	B	usiness-Typ	e Act	ivities		To	otal	
		2009	2008		2009	2	2008	2	2009		2008
Program Revenue - Lottery Sales	\$	-	\$ -	\$ 3	3,720.11	\$3,	671.48	\$3,	720.11	\$.	3,671.48
General Revenue:											
Intergovernmental		3.29	3.20		-		-		3.29		3.20
Other income (loss), as restated		12.40	11.75		7.36		47.27		19.76		59.02
Total Revenue		15.69	14.95		3,727.47	3,	718.75	3,	743.16	-	3,733.70
Program Expense:											
Prize expense		-	-	(2,299.75)	(2,	281.13)	(2,	299.75)	(2	2,281.13)
Commissions		-	-		(186.15)	(183.77)	(186.15)		(183.77)
Operating and other expense		(15.67)	(14.91)	(1,256.53)	(1,	204.33)	(1,	272.20)	(1,219.24)
Total Expense		(15.67)	(14.91)	(2	3,742.43)	(3,	669.23)	(3,	758.10)	(.	3,684.14)
Change in net assets		0.02	0.04		(14.96)		49.42		(14.94)		49.46
Beginning net assets, as restated		0.38	0.35		86.10		36.68		86.49		37.03
Ending net assets	\$	0.40	\$ 0.39	\$	71.14	\$	86.10	\$	71.54	\$	86.49

Statement of Activities and Changes in Net Assets (in millions)

Sales

Lottery sales consist of on-line and instant lottery games. The first category is on-line games, which included *Lotto Texas*, *Pick 3* with *Sum It Up*, *Daily 4* with *Sum It Up*, *Cash Five*, *Texas Two Step* and *Mega Millions* with *Megaplier* at August 31, 2009. In total, on-line sales increased by \$40.9 million from the prior year's sales total.

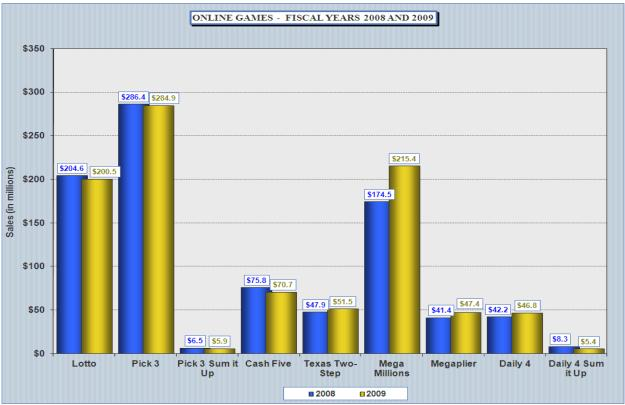
The majority of increased sales were attributable to *Mega Millions* and *Megaplier*. Sales for *Mega Millions*, at August 31, 2009, totaled \$215.4 million, an increase of 23.4%, and sales for *Megaplier* totaled \$47.4 million, or an increase of 14.5%.

Texas Two Step had sales at August 31, 2009, of \$51.5 million, an increase of 7.5%.

Pick 3, whose *Sum It Up* feature was introduced in fiscal year 2008, and *Daily 4* with *Sum It Up*, which were both introduced in fiscal year 2008 had sales at August 31, 2009, of \$343.0 million, a decrease of 0.1%.

Cash Five and Lotto Texas decreased in total by \$9.1 million at August 31, 2009.

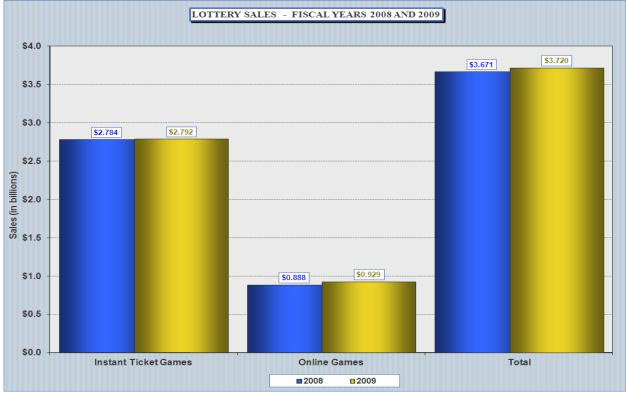
The following graph depicts the Commission's on-line sales for the fiscal year ended August 31, 2009 and 2008.



Source: Texas Lottery Commission

Instant tickets or "scratch-off" tickets are the other category of Lottery games offered to the public. Instant ticket sales for the fiscal year ended August 31, 2009 increased by \$7.7 million or 0.3% over the preceding fiscal year's sales.

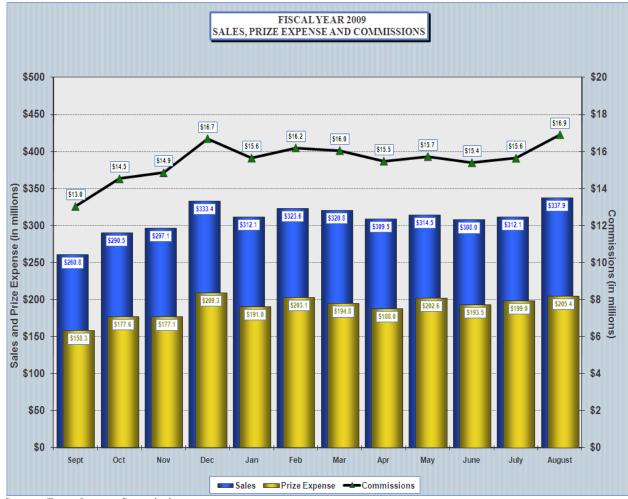
The following graph depicts the Lottery's on-line, instant and total lottery sales for the fiscal year ended August 31, 2009 in comparison to the fiscal year ended August 31, 2008.



Source: Texas Lottery Commission

Commissions and Prize Awards Expense

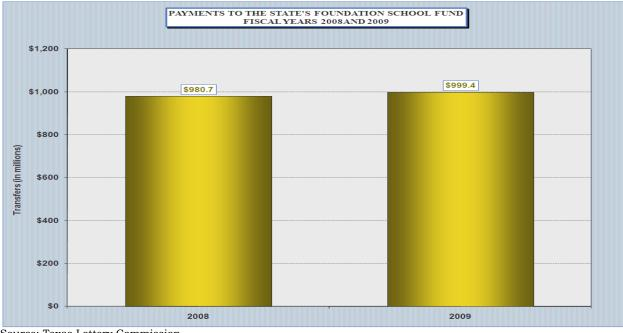
As the following graph depicts, the Commission's most significant expenses (commissions and prize expense) are predictable because they have a direct correlation to sales. As lottery sales increase, so do the related prizes and commissions paid by the Commission. While each lottery game has a predetermined and unique prize payout structure, the overall amount paid as prize award expense is consistent.



Source: Texas Lottery Commission

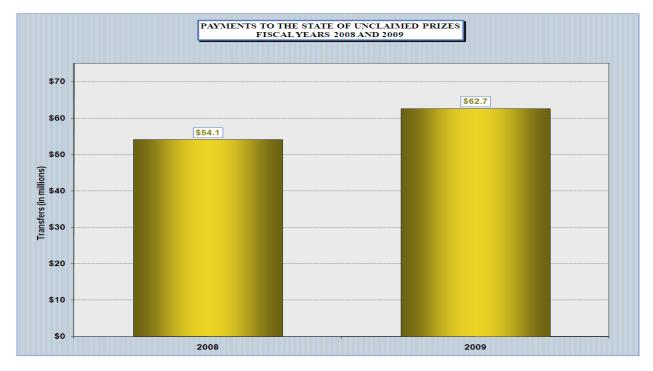
Payments to the State

The Commission recorded its fourth highest level of total sales in its 17-plus year history during the current fiscal year. Lottery sales for the fiscal year ended August 31, 2009 totaled \$3,720.1 million, an increase of 1.3% over the previous year's total of \$3,671.5 million. Payments to other state agencies for the period totaled \$999.4 million, as compared to \$980.7 million for the fiscal year ended August 31, 2008, representing a 1.9% increase.



Source: Texas Lottery Commission

During fiscal years 2009 and 2008, the Lottery transferred unclaimed lottery prize winnings totaling \$62.7 million and \$54.1 million respectively. This represents an increase of \$8.6 million or 15.9% as compared to prior year.



Source: Texas Lottery Commission

General Fund Budgetary Highlights

During the year there was a \$.6 million increase in appropriations between the original and final amended budget. Following are the main components of the change:

- \$.6 million in additional appropriations to the Charitable Bingo Operations Division to cover additional payroll costs related to the Division's share of the employee retirement contributions, insurance premiums, FICA contributions, legislated salary increases, and Benefit Replacement Pay.
- \$.06 million decrease in appropriations related to unspent increased salary appropriation and benefits from 2009.

The increase was possible because the Commission was able to draw down appropriated cash equaling the amount needed to cover expenses incurred each month. The Commission does not budget funds to cover payroll related costs and fringe benefits up front, because these funds are not appropriated to the Commission during the statewide budgeting process. Rather, each agency is appropriated funds on a "pay as you go" basis.

Capital Assets

As of August 31, 2009, the Commission had \$.7 million in net capital assets, of which \$.7 million was Furniture and Equipment. This represents a decrease of 0.04% in net capital assets from fiscal year 2008. The Commission's capital assets include furniture and equipment and vehicles. The details of capital assets are shown in Note 2.

Contacting the Commission's Financial Management

This financial report is designed to provide a general overview of the Commission's financial activity for all those interested in the Commission's operations. Questions concerning any of the information provided in this report or requests for additional financial information should be addressed to the Texas Lottery Commission Attn: Office of the Controller, P.O. Box 16630, Austin, Texas 78761-6630.

BASIC FINANCIAL STATEMENTS

This page intentionally left blank.

Texas Lottery Commission Government-wide Statement of Net Assets August 31, 2009 With Summarized Comparative Totals for August 31, 2008

	Primary Government							
		overnmental Activities		Business-type Activities		Total 2009		Total 2008
ASSETS						,		2000
Current Assets:								
Cash and Cash Equivalents:								
Cash in Bank	\$	-	\$	7,500.00	\$	7,500.00	\$	7,500.00
Cash in State Treasury		-		123,781,905.55		123,781,905.55		169,873,580.60
Restricted:								
Short Term Investments		-		197,687,128.64		197,687,128.64		190,268,479.73
Legislative Appropriations Receivables from:		914,393.89		-		914,393.89		867,017.97
Accounts		-		54,375,290.18		54,375,290.18		33,460,111.84
Other		-		817,184.00		817,184.00		70,931.00
Due from Other Agencies		-		-		-		79,666.29
Due from Other Funds		-		-		-		4,622,596.00
Consumable Inventories		-		933,454.17		933,454.17		386,555.24
Merchandise Inventories		-		8,848,433.37		8,848,433.37		6,939,728.10
Deferred Charges		-		3,111,000.00		3,111,000.00		4,667,000.00
Total Current Assets		914,393.89		389,561,895.91		390,476,289.80		411,243,166.77
Non-Current Assets:								
Restricted:								
Investments		-		1,038,794,989.44		1,038,794,989.44		1,111,264,798.75
Capital Assets:								
Furniture and Equipment Less accumulated depreciation, As		43,626.94		5,815,152.31		5,858,779.25		5,871,834.21
Restated		(43,626.94)		(5,058,895.83)		(5,102,522.77)		(5,084,747.56)
Vehicles, Boats, and Aircraft		-		32,706.57		32,706.57		32,706.57
Less accumulated depreciation		-		(30,650.80)		(30,650.80)		(28,753.24)
Total Non-Current Assets	•	-	_	1,039,553,301.69	_	1,039,553,301.69	_	1,112,055,838.73
Total Assets	\$	914,393.89	\$	1,429,115,197.60	\$	1,430,029,591.49	\$	1,523,299,005.50
LIABILITIES								
Current Liabilities:								
Payables from:								
Accounts	\$	9,212.71	\$	15,683,827.25	\$	15,693,039.96	\$	10,778,707.89
Vouchers		-		11,604,133.38		11,604,133.38		5,201,602.41
Payroll		224,759.17		1,868,559.79		2,093,318.96		1,847,624.99
Annuities		-		12,173,178.83		12,173,178.83		12,174,345.49
Other		-		1,611,223.00		1,611,223.00		1,611,223.00
Due to Other Agencies, As Restated		-		34,408,673.41		34,408,673.41		50,222,806.82
Due to Other Funds		-		-		-		4,622,596.00
Employees' Compensable Leave		159,247.91		1,209,461.76		1,368,709.67		1,384,594.80
Payable From Restricted Assets-Current		-		288,959,433.80		288,959,433.80		285,333,433.80
Total Current Liabilities		393,219.79		367,518,491.22		367,911,711.01		373,176,935.20
Non-Current Liabilities:								
Employees' Compensable Leave		117,940.07		932,775.64		1,050,715.71		955,786.03
Payable From Restricted Assets		-		989,522,053.40		989,522,053.40		1,062,674,961.02
Total Non-Current Liabilities		117,940.07		990,454,829.04		990,572,769.11		1,063,630,747.05
Total Liabilities		511,159.86		1,357,973,320.26		1,358,484,480.12		1,436,807,682.25
NET ASSETS								
Invested in Capital Assets		-		758,312.25		758,312.25		789,353.33
Expendable restricted for:				100,012.20		, 50,512.25		,0,,000.00
Pooled Bond Fund		_		5,000,000.00		5,000,000.00		5,000,000.00
Prize Reserve Fund		_		5,000,000.00		5,000,000.00		8,739,093.98
Unrestricted, As Restated		403,234.03		- 65,383,565.09		- 65,786,799.12		71,962,875.94
Total Net Assets	¢	403,234.03	\$	71,141,877.34	\$	71,545,111.37	\$	86,491,323.25
Total Liabilities and Net Assets	<u>\$</u> \$	914,393.89	\$	1,429,115,197.60	\$	1,430,029,591.49	\$	1,523,299,005.50
Tom Liubinnes und 1301 Assess	Ψ	717,575.07	Ψ	1,727,113,177.00	Ψ	1,750,027,571.77	Ψ	1,525,277,005.50

The accompanying notes to the financial statement are an integral part of this statement. 17

Texas Lottery Commission Government-wide Statement of Activities For the Fiscal Year Ended August 31, 2009 With Summarized Comparative Totals for the Year Ended August 31, 2008

				Program R	evenues		
<u>Functions/Programs</u>		Expenses	Ch	arges for Services	Operating Grants and Contributions		
Primary government:							
Governmental Activities:							
Bingo Prize Fee Collections and Accounting	\$	12,587,407.43	\$	12,332,496.34	\$	-	
Bingo Licensing		1,042,823.77		45,575.00		-	
Bingo Law Compliance Field Operations		1,837,565.47		19,000.00		-	
Bingo Education and Development		209,059.45		2,703.51		-	
Total governmental activities		15,676,856.12		12,399,774.85		-	
Business-type activities:							
Lottery Operations		2,652,971,037.92		3,721,041,067.84		-	
Marketing, Research, and Promotion		3,938,249.81		-		-	
Central Administration		21,954,423.00		10,424.93		-	
Enforcement		1,408,672.34		-		-	
Intergovernmental		1,062,154,057.79		-		-	
Lottery Prize Investments		-		6,414,337.22		-	
Total business-type activities		3,742,426,440.86		3,727,465,829.99		-	
Total primary government	\$	3,758,103,296.98	\$	3,739,865,604.84	\$	-	

		Net (Expens					
			Pr	imary Government			
	Governmental			Business-type	Total		Total
Functions/Programs		Activities		Activities		2009	 2008
Primary government:							
Governmental Activities:							
Bingo Prize Fee Collections and Accounting	\$	(254,911.09)	\$	-	\$	(254,911.09)	\$ (752,339.53)
Bingo Licensing		(997,248.77)		-		(997,248.77)	(848,067.23)
Bingo Law Compliance Field Operations		(1,818,565.47)		-		(1,818,565.47)	(1,408,106.53)
Bingo Education and Development		(206,355.94)		-		(206,355.94)	 (147,103.63)
Total governmental activities		(3,277,081.27)		-		(3,277,081.27)	 (3,155,616.92)
Business-type activities:							
Lottery Operations, As Restated		-		1,068,070,029.92		1,068,070,029.92	1,027,677,146.04
Marketing, Research, and Promotion		-		(3,938,249.81)		(3,938,249.81)	(2,700,290.80)
Central Administration		-		(21,943,998.07)		(21,943,998.07)	24,064,421.80
Enforcement		-		(1,408,672.34)		(1,408,672.34)	(1,348,604.44)
Intergovernmental		-	((1,062,154,057.79)	((1,062,154,057.79)	(1,034,879,002.33)
Lottery Prize Investments		-		6,414,337.22		6,414,337.22	 36,613,737.63
Total business-type activities		-		(14,960,610.87)		(14,960,610.87)	 49,427,407.90
Total primary government	\$	(3,277,081.27)	\$	(14,960,610.87)	\$	(18,237,692.14)	\$ 46,271,790.98
General Revenues - detailed							
Legislative appropriations	\$	3,291,480.26	\$		\$	3,291,480.26	\$ 3,201,331.08
Change in net assets		14,398.99		(14,960,610.87)		(14,946,211.88)	49,473,122.06
Net Assets, Beginning of Year, As Restated		388,835.04		86,102,488.21		86,491,323.25	37,018,201.19
Net Assets, End of Year	\$	403,234.03	\$	71,141,877.34	\$	71,545,111.37	\$ 86,491,323.25

The accompanying notes to the financial statements are an integral part of this statement.

Texas Lottery Commission Balance Sheet – Governmental Funds August 31, 2009 With Summarized Comparative Totals for August 31, 2008

	Total Go				vernmental Funds				
	G	eneral Fund		2009		2008			
ASSETS									
Current Assets:									
Legislative Appropriations	\$	914,393.89	\$	914,393.89	\$	867,017.97			
Total Current Assets		914,393.89		914,393.89		867,017.97			
Total Assets	\$	914,393.89	\$	914,393.89	\$	867,017.97			
LIABILITIES AND FUND BALANCES									
Liabilities:									
Current Liabilities:									
Payables From:									
Accounts	\$	9,212.71	\$	9,212.71	\$	9,376.38			
Payroll		224,759.17		224,759.17		214,438.30			
Total Current Liabilities		233,971.88		233,971.88		223,814.68			
Total Liabilities		233,971.88		233,971.88		223,814.68			
FUND FINANCIAL STATEMENT-FUND BALANCES									
Fund Balances:									
Reserved for:									
Encumbrances		5,641.03		5,641.03		26,615.12			
Unreserved-Undesignated		674,780.98		674,780.98		616,588.17			
Total Fund Balances		680,422.01		680,422.01		643,203.29			
Total Liabilities and Fund Balances	\$	914,393.89	\$	914,393.89	\$	867,017.97			

The accompanying notes to the financial statement are an integral part of this statement.

Texas Lottery Commission Reconciliation of Total Governmental Funds Balance to Net Assets of Governmental Activities August 31, 2009

Total Governmental Funds Balance	\$ 680,422.01
Amounts reported for governmental activities in the statement of net assets are different because:	
Capital assets used in governmental activities are not financial resources and therefore are not reported in the fund. These assets consist of:	
	526.94 526.94) -
Some liabilities are not due and payable in the current period and therefore are not reported in the fund. Those liabilities consist of:	
Employee compensable leave (277,1) Total long-term liabilities	<u>87.98)</u> (277,187.98)
Net Assets of Governmental Activities	\$ 403,234.03

The accompanying notes to the financial statements are an integral part of this statement.

Texas Lottery Commission Statement of Revenues, Expenditures and Changes in Fund Balances – Governmental Funds for the Fiscal Year Ended August 31, 2009 With Summarized Comparative Totals for the Year Ended August 31, 2008

		Total Govern	mental Funds		
	General Fund	2009	2008		
REVENUES					
Legislative Appropriations:					
Original Appropriations	\$ 2,660,376.00	\$ 2,660,376.00	\$ 2,660,377.00		
Additional Appropriations	631,104.26	631,104.26	540,954.08		
Licenses, Fees and Permits	12,334,670.88	12,334,670.88	11,733,610.01		
Other	65,103.97	65,103.97	20,964.60		
Total Revenues	15,691,255.11	15,691,255.11	14,955,905.69		
EXPENDITURES					
Current:					
Salaries and Wages	2,121,753.77	2,121,753.77	2,014,572.78		
Payroll Related Costs	496,705.87	496,705.87	494,557.70		
Professional Fees and Services	13,999.75	13,999.75	19,642.50		
Travel	55,912.05	55,912.05	49,712.77		
Materials and Supplies	23,058.24	23,058.24	15,494.80		
Communication and Utilities	252.72	252.72	252.72		
Repairs and Maintenance	5,849.60	5,849.60	2,633.10		
Rentals and Leases	8,611.11	8,611.11	3,882.93		
Printing and Reproduction	8.91	8.91	57.10		
Other Expenditures	13,672.74	13,672.74	19,480.35		
Appropriations Lapsed	619,175.91	619,175.91	436,615.58		
Intergovernmental Payments	12,295,035.72	12,295,035.72	11,874,508.21		
Total Expenditures	15,654,036.39	15,654,036.39	14,931,410.54		
Excess (Deficiency) of Revenues					
Over (Under) Expenditures	37,218.72	37,218.72	24,495.15		
FUND FINANCIAL STATEMENT-FUND BALANCES					
Fund Balances, Beginning of Year	643,203.29	643,203.29	618,708.14		
Fund Balances, End of Year	\$ 680,422.01	\$ 680,422.01	\$ 643,203.29		

The accompanying notes to the financial statements are an integral part of this statement.

Texas Lottery Commission Reconciliation of Changes in Fund Balances of Governmental Funds to Changes in Net Assets of Governmental Activities for the Fiscal Year Ended August 31, 2009

Net Change In Fund Balance Total - Governmental Fund	\$ 37,218.72
Amounts reported for governmental activities in the statement of activities are different because:	
Some items reported in the statement of activities do not require the use of current financial resources and therefore are not reported as expenditures in governmental funds. These activities consist of:	
Increase in compensable leave (22,819.73) Total long-term liabilities	 (22,819.73)
Change in Net Assets of Governmental Activities	\$ 14,398.99

The accompanying notes to the financial statement are an integral part of this statement.

This page intentionally left blank.

Texas Lottery Commission Statement of Net Assets - Proprietary Funds August 31, 2009 With Summarized Comparative Totals for August 31, 2008

		Enterprise				
		Lottery		Total Propr	ietar	v
		Fund		2009		2008
ASSETS Current Assets:						
Cash and Cash Equivalents:						
Cash in Bank	\$	7,500.00	\$	7,500.00	\$	7,500.00
Cash in State Treasury	Ψ	123,781,905.55	Ψ	123,781,905.55	Ψ	169,873,580.60
Restricted:		123,701,903.55		123,701,703.33		107,075,500.00
Short Term Investments		197,687,128.64		197,687,128.64		190,268,479.73
Receivables from:		177,007,120101		177,007,120101		190,200, 119110
Accounts		54,375,290.18		54,375,290.18		33,460,111.84
Other		817,184.00		817,184.00		70,931.00
Due from Other Funds		-		-		4,622,596.00
Due From Other Agencies		-		-		79,666.29
Consumable Inventories		933,454.17		933,454.17		386,555.24
Merchandise Inventories		8,848,433.37		8,848,433.37		6,939,728.10
Deferred Charges		3,111,000.00		3,111,000.00		4,667,000.00
Total Current Assets		389,561,895.91		389,561,895.91		410,376,148.80
		· · · ·		· · ·		· · ·
Non-Current Assets:						
Restricted:						
Investments		1,038,794,989.44		1,038,794,989.44		1,111,264,798.75
Capital Assets:						
Depreciable:						
Furniture and Equipment		5,815,152.31		5,815,152.31		5,828,207.27
Less accumulated depreciation, As						
Restated		(5,058,895.83)		(5,058,895.83)		(5,041,120.62)
Vehicles, Boats, and Aircraft		32,706.57		32,706.57		32,706.57
Less accumulated depreciation		(30,650.80)		(30,650.80)		(28,753.24)
Total Non-Current Assets		1,039,553,301.69		1,039,553,301.69		1,112,055,838.73
Total Assets	\$	1,429,115,197.60	\$	1,429,115,197.60	\$	1,522,431,987.53
LIABILITIES						
Current Liabilities:						
Payables from:	¢	15 602 025 25	¢	15 600 007 05	¢	10 7 (0 201 51
Accounts	\$	15,683,827.25	\$	15,683,827.25	\$	10,769,331.51
Voucher		11,604,133.38		11,604,133.38		5,201,602.41
Payroll		1,868,559.79		1,868,559.79		1,633,186.69
Annuities		12,173,178.83		12,173,178.83		12,174,345.49
Other Due to Other Agencies		1,611,223.00		1,611,223.00		1,611,223.00
-		34,408,673.41		34,408,673.41		50,222,806.82 4,622,596.00
Due to Other Funds		-		1 200 461 76		· · · ·
Employees' Compensable Leave		1,209,461.76		1,209,461.76		1,244,225.68
Payable From Restricted Assets Total Current Liabilities		288,959,433.80		288,959,433.80		285,333,433.80
Total Current Liabilities		367,518,491.22		367,518,491.22		372,812,751.40
Non-Current Liabilities:						
Employees' Compensable Leave		932,775.64		932,775.64		841,786.90
Payable From Restricted Assets		989,522,053.40		989,522,053.40		1,062,674,961.02
Total Non-Current Liabilities		990,454,829.04		990,454,829.04		1,063,516,747.92
		<i>,,,,,,,,,,,,,,,,,,,,,,,,,,,,,,,,,,,,,</i>		<i>,,,,,,,,,,,,,,,,,,,,,,,,,,,,,,,,,,,,,</i>		1,000,010,717.02
Total Liabilities		1,357,973,320.26		1,357,973,320.26		1,436,329,499.32
						· · · · .
NET ASSETS						
Invested in Capital Assets		758,312.25		758,312.25		789,353.33
Restricted for:				·		
Expendable:						
Restricted by Other:						
Pooled Bond Fund		5,000,000.00		5,000,000.00		5,000,000.00
Prize Reserve Fund		-		-		8,739,093.98
Unrestricted, As Restated		65,383,565.09		65,383,565.09		71,574,040.90
Total Net Assets		71,141,877.34		71,141,877.34		86,102,488.21
Total Liabilities and Net Assets	\$	1,429,115,197.60	\$	1,429,115,197.60	\$	1,522,431,987.53
	_				-	

The accompanying notes to the financial statement are an integral part $\mathbf{\underline{o}}\mathbf{\underline{f}}$ this statement.

Texas Lottery Commission Statement of Revenues, Expenses, and Changes in Net Assets - Proprietary Funds for the Fiscal Year Ended August 31, 2009 With Summarized Comparative Totals for the Year Ended August 31, 2008

	Enterprise				
	Lottery	Total Propr	ietary Funds		
	Fund	2009	2008		
OPERATING REVENUES:					
Sales of Goods and Services:					
Lottery Proceeds:					
Ticket Sales	\$ 3,720,113,710.95	\$ 3,720,113,710.95	\$ 3,671,477,953.00		
Lottery License Application Fees	302,506.22	302,506.22	323,780.00		
Lottery Security Proceeds	64,825.00	64,825.00	81,830.00		
Other Operating Revenues, As Restated	560,559.53	560,559.53	10,233,251.70		
Total Operating Revenues	3,721,041,601.70	3,721,041,601.70	3,682,116,814.70		
OPERATING EXPENSES:					
Salaries and Wages	17,005,478.00	17,005,478.00	15,949,912.24		
Payroll Related Costs	4,016,983.41	4,016,983.41	3,818,673.27		
Professional Fees and Services	5,988,486.95	5,988,486.95	4,073,725.81		
Travel	246,543.72	246,543.72	301,293.29		
Materials and Supplies	1,832,167.44	1,832,167.44	1,964,356.68		
Communication and Utilities	789,048.15	789,048.15	611,410.44		
Repairs and Maintenance	478,997.06	478,997.06	365,910.19		
Rentals and Leases	5,108,147.88	5,108,147.88	5,684,945.79		
Printing and Reproduction	13,741,524.34	13,741,524.34	11,610,233.40		
Depreciation and Amortization, As Restated	285,219.34	285,219.34	279,877.00		
Bad Debt Expense	288,280.83	288,280.83	470,387.12		
Interest	(383.65)	(383.65)	2,131.03		
Lottery Prizes	2,299,752,566.71	2,299,752,566.71	2,281,125,260.66		
Retailer Commissions	186,145,361.59	186,145,361.59	183,771,054.84		
Retailer Bonuses	1,926,784.95	1,926,784.95	1,953,223.34		
Other Operating Expenses:					
Lottery Operator Fees	101,527,205.82	101,527,205.82	95,193,904.42		
Advertising	36,002,696.38	36,002,696.38	24,605,405.21		
Other	5,136,013.65	5,136,013.65	2,563,768.89		
Intergovernmental Payments	1,062,154,057.79	1,062,154,057.79	1,034,879,002.33		
Total Operating Expenses	3,742,425,180.36	3,742,425,180.36	3,669,224,475.95		
Operating Income (Loss)	(21,383,578.66)	(21,383,578.66)	12,892,338.75		
NONOPERATING REVENUES (EXPENSES):					
Investment Income	1,157.05	1,157.05	6,731.26		
Interest Expenses and Fiscal Charges	(40.50)	(40.50)	-		
Gain on Disposal of Capital Assets	8,734.02	8,734.02	8,525.26		
Net Increase/(Decrease) Fair Value	6,414,337.22	6,414,337.22	36,613,737.63		
Settlements and Judgements	(1,220.00)	(1,220.00)	(98,425.00)		
Settlement of Claims	-		4,500.00		
Total Nonoperating Revenues (Expenses)	6,422,967.79	6,422,967.79	36,535,069.15		
Total Tomoperating Revenues (Expenses)	0,722,701.17	0,422,701.19	50,555,007.15		

Texas Lottery Commission Statement of Revenues, Expenses, and Changes in Net Assets - Proprietary Funds for the Fiscal Year Ended August 31, 2009 With Summarized Comparative Totals for the Year Ended August 31, 2008

	Enterprise				
	Lottery	Total Proprietary Funds			
	Fund	2009	2008		
Change in Net Assets	(14,960,610.87)	(14,960,610.87)	49,427,407.90		
Total Net Assets, Beginning of Year, As Restated Total Net Assets, End of Year	86,102,488.21 71,141,877.34	86,102,488.21 71,141,877.34	36,675,080.31 86,102,488.21		

The accompanying notes to the financial statement are an integral part of this statement.

Texas Lottery Commission Statement of Cash Flows - Proprietary Funds For the Fiscal Year Ended August 31, 2009 With Summarized Comparative Totals for the Year Ended August 31, 2008

	Enterprise			
	Lottery	Total Prop	rietary Funds	
	Fund	2009	2008	
CASH FLOWS FROM OPERATING ACTIVITIES				
Receipts from Customers	\$ 3,703,714,485.53	\$ 3,703,714,485.53	\$ 3,744,026,256.31	
Payments to Suppliers for Goods and Services	(348,505,171.77)	(348,505,171.77)	(342,306,848.46)	
Payments to Employees	(20,730,863.49)	(20,730,863.49)	(19,480,381.60)	
Payments for Other Expenses	(3,361,907,791.17)	(3,361,907,791.17)	(3,312,339,437.61)	
Net Cash Provided by (Used in) Operating Activities	(27,429,340.90)	(27,429,340.90)	69,899,588.64	
CASH FLOWS FROM NON-CAPITAL FINANCING ACTIVITIES				
Payments for Other Uses	(176,895,000.00)	(176,895,000.00)	(169,229,596.00)	
Payments for Transfers to Other Funds	(15,735,687.12)	(15,735,687.12)	(93,925.00)	
Proceeds from Other Financing	67,594,000.00	67,594,000.00	147,826,596.00	
Net Cash Used in Noncapital Financing Activities	(125,036,687.12)	(125,036,687.12)	(21,496,925.00)	
CASH FLOWS FROM CAPITAL AND RELATED FINANCING ACTIVITIES				
Payments for Additions to Capital Assets	(243,757.58)	(243,757.58)	(411,022.74)	
Net Cash Used in Capital and Related Financing Activities	(243,757.58)	(243,757.58)	(411,022.74)	
CASH FLOWS FROM INVESTING ACTIVITIES				
Proceeds from Sales of Investments	176,895,000.00	176,895,000.00	173,393,000.00	
Proceeds from Interest and Investment Income	1,116.55	1,116.55	6,731.26	
Payments to Acquire Investments	(70,278,006.00)	(70,278,006.00)	(152,121,283.39)	
Net Cash Provided by Investing Activities	106,618,110.55	106,618,110.55	21,278,447.87	
Net Increase (Decrease) in Cash and Cash Equivalents	(46,091,675.05)	(46,091,675.05)	69,270,088.77	
Cash and Cash Equivalents, Beginning of Year	169,881,080.60	169,881,080.60	100,610,991.83	
Cash and Cash Equivalents, End of Year	\$ 123,789,405.55	\$ 123,789,405.55	\$ 169,881,080.60	

Texas Lottery Commission Statement of Cash Flows - Proprietary Funds For the Fiscal Year Ended August 31, 2009 With Summarized Comparative Totals for the Year Ended August 31, 2008

		Enterprise				
	Lottery		Total Proprietary Funds			
		Fund		2009		2008
Reconciliation of Operating Income to Net Cash Provided by (Used in) Operating Activities						
Operating Income (Loss)	\$	(21,383,578.66)	\$	(21,383,578.66)	\$	12,892,338.75
Adjustments to Reconcile Operating Income Net Cash Provided by (Used in) Operating Activities						
Amortization and Depreciation		285,219.34		285,219.34		279,877.00
Bad Debt Expense		288,280.83		288,280.83		470,387.12
Operating Income and Cash Flow Categories: Changes in Assets and Liabilities:						
(Increase) Decrease in Receivables		(17,327,116.17)		(17,327,116.17)		61,913,843.82
(Increase) Decrease in Inventories		(2,455,604.20)		(2,455,604.20)		(470,681.95)
Increase (Decrease) in Deferred Charges		1,556,000.00		1,556,000.00		1,555,000.00
Increase (Decrease) in Payables		11,607,457.96		11,607,457.96		(6,741,176.10)
Total Adjustments		(6,045,762.24)		(6,045,762.24)		57,007,249.89
Net Cash Provided by (Used in) Operating						
Activities	\$	(27,429,340.90)	\$	(27,429,340.90)	\$	69,899,588.64
Non Cash Transactions Net Increase (Decrease) in Fair Value of Investme	nts			6,414,337.22		36,613,737.63
				, ,		,,

The accompanying notes to the financial statement are an integral part of this statement.

This page intentionally left blank.

Texas Lottery Commission Statement of Fiduciary Assets and Liabilities - Fiduciary Funds August 31, 2009 With Summarized Comparative Totals for August 31, 2008

				Total			
	Agency Funds		2009			2008	
ASSETS							
Current Assets:							
Cash and Cash Equivalents:							
Cash in State Treasury	\$	5,381.51	\$	5,381.51	\$	24,511.28	
Other Current Assets		950,000.00		950,000.00		-	
Total Assets	\$	955,381.51	\$	955,381.51	\$	24,511.28	
LIABILITIES							
Current Liabilities -							
Funds Held for Others		955,381.51		955,381.51		24,511.28	
Total Liabilities	\$	955,381.51	\$	955,381.51	\$	24,511.28	

The accompanying notes to the financial statement are an integral part of this statement.

This page intentionally left blank.

NOTES TO THE BASIC FINANCIAL STATEMENTS

This page intentionally left blank.

TEXAS LOTTERY COMMISSION Notes to the Basic Financial Statements

For The Year Ended August 31, 2009

NOTE 1: Summary of Significant Accounting Policies

Entity

The Texas Lottery Commission (the "Commission") is an agency of the State of Texas and its financial records comply with state statutes and regulations. This includes compliance with the Texas Comptroller of Public Accounts' Reporting Requirements for State Agencies.

The Commission serves the State by operating Lottery games. The Texas Lottery was created on August 12, 1991, with the enactment of House Bill No. 54, as a division of the Office of the Comptroller of Public Accounts. The Texas Lottery was approved by the voters of Texas in a general election on November 7, 1991, and commenced operations on November 20, 1991. The Commission was formed by the State lawmakers during the 1993 legislative session and became effective September 1, 1993. On November 9, 1993, the Governor of the State of Texas announced the appointment of three commissioners. The commissioners appoint the Executive Director, the Charitable Bingo Operations Director and the Internal Audit Director.

Effective April 1, 1994, House Bill No. 2771 transferred Bingo operations from the Texas Alcoholic Beverage Commission to the Commission. The Charitable Bingo Operations Division of the Commission collects fees and regulates the operations of charitable bingo in the State of Texas. Fees collected are allocated to cities and counties with the balance deposited in the General Revenue Fund.

The Commission includes within this report all components as determined by an analysis of their relationship to the Commission. No component units have been identified as defined by Governmental Accounting Standards Board (GASB) Statement No. 14, which should have been blended or presented by discrete columns into an appropriate fund.

BASIS OF PRESENTATION

The accompanying financial statements of the Commission have been prepared to conform with Generally Accepted Accounting Principles (GAAP) as prescribed by the GASB.

FINANCIAL REPORTING STRUCTURE

The basic financial statements include both government-wide (based on the Commission as a whole) and fund financial statements. Both the government-wide and fund financial statements categorize primary activities as either governmental or business type. The prior year summarized comparative totals column does not include sufficient detail to constitute a presentation in conformity with accounting principles generally accepted in the United States of America. Accordingly, such information should be read in conjunction with the Commission's financial statements for the year ended August 31, 2009, from which the summarized information was derived.

Government-wide Financial Statements

The government-wide financial statements (Statement of Net Assets and Statement of Activities) display information about the Commission as a whole, except for its fiduciary activities. These statements include separate columns for the governmental and business-type activities of the Commission. Eliminating adjustments have been made in the Statement of Activities so that certain allocated expenses are recorded only once (by the function to which they were allocated).

The focus of the government-wide statements is on the sustainability of the Commission as an entity and the change in aggregate financial position resulting from the activities of the fiscal period.

In the government-wide Statement of Net Assets, both the governmental and business-type activities columns are presented on a consolidated basis by column, and are reflected on a full accrual, economic resource basis, which incorporates long-term assets and receivables as well as long-term debt and obligations.

The government-wide Statement of Activities reflects both the gross and net cost per functional category (Bingo Operations, Bingo Education, etc.), which are otherwise supported by general government revenues (General Appropriations). The Statement of Activities reduces gross expenses, including depreciation, by related program revenues, operating and capital grants, if any. Depreciation expense and other related payroll costs for both the business-type activities and governmental activities are allocated to functional categories based on full time equivalent units of number of employees. The program revenues must be directly associated with the function, or with a business-type activity. The operating grants column includes operating-specific and discretionary (either operating or capital) grants, while the capital grants column reflects capital-specific grants. The Commission does not use capital grants to finance any of its operations.

Program revenues include charges for services, special assessments, and payments made by external third parties if that money is restricted to a particular program. Internally dedicated resources are reported as general revenues rather than program revenues. Program revenues are netted within program expenses in the statement of activities to present the net cost of each program.

The net costs (program expenses less program revenues) of all activities are normally covered by general revenues. The previous reporting model did not present net cost by function or activity.

Amounts paid to acquire capital assets are capitalized as assets in the government-wide financial statements, rather than reported as expenditures. Proceeds of long-term debt are recorded as liabilities in the government-wide financial statements, rather than as other financing sources. Amounts paid to reduce long-term indebtedness of the reporting government are reported as reductions of the related liabilities, rather than as expenditures.

The Commission's fiduciary funds are presented in the fund financial statements by type (pension, private-purpose, and agency). Since the assets are held for the benefit of others and cannot be used to address activities or obligations of the government, the funds are not incorporated into the government-wide statements.

Fund Structure

The accompanying financial statements are presented on the basis of funds, each of which is considered a separate accounting entity. The Fund Types used to account for the operations of the Texas Lottery Commission include the General Fund, Enterprise Funds, and Agency Funds.

Governmental Fund Types

General Revenue Funds

The General Revenue Fund (Fund 0001) is used to account for all financial resources of the state except those required to be accounted for in another fund. The General Revenue Fund is used to account for the Charitable Bingo Operations, including allocation of Bingo Prize Fees.

Proprietary Fund Types

Enterprise Funds

Enterprise funds account for any activity for which a fee is charged to external users for goods or services. Activities must be reported as enterprise funds if any one of the following criteria is met:

- 1. The activity is financed with debt that is secured solely by a pledge of the net revenues from fees and charges of the activity.
- 2. Laws or regulations require that the activity's costs of providing services, including capital costs (such as depreciation or debt service), be recovered with fees and charges.
- 3. The pricing policies of the activity establish fees and charges designed to recover its costs, including capital costs.

The Commission accounts for its proprietary activities in three separate funds, as discussed below:

GR Dedicated – Lottery Account Fund – Enterprise (06) Appd Fund, D23 Fund 5025 (1100) - This fund was used to record all transactions related to the operation of the State Lottery. Effective September 1, 2007, the Commission discontinued the use of this fund and transferred all daily activity to Appd Fund, D23 Fund 5025 (5025) below. The remaining cash and net assets will be transferred during fiscal year 2010.

GR Dedicated – Lottery Account Fund – Enterprise (06) Appd Fund, D23 Fund 5025 (5025) - This fund was used to record all transactions related to the operation of the State Lottery.

Lotto Prize Trust Fund – Enterprise (06) Appd Fund, D23 Fund 0895 (0895) - This fund is used to account for investments purchased by the Commission to meet future installment obligations to prize winners.

Fiduciary Fund Types

Agency Funds

The Commission uses agency funds to account for assets the government holds on behalf of others in a purely custodial capacity. Agency funds involve only the receipt, temporary investment, and remittance of fiduciary resources to individuals, private organizations, or other governments.

The funds established by the Commission to account for such transactions are described below:

Child Support Employee Deduct (8070) – This fund receives child support deductions from employee payrolls prior to the ultimate disposition of funds to the Office of the Attorney General.

Suspense Fund (0900) - This fund is used to hold money prior to the ultimate disposition of the funds to other governmental entities or the General Revenue Fund.

USPS – Direct Deposit Return Money (9014) – This fund is used to receive funds related to direct deposit returns from employees or vendors whose direct deposit instructions have changed.

Warrant Hold Offset (9016) – This fund is used to account for monies collected on behalf of the Commission for debt owed to the Commission.

Suspense Fund-Seized Funds (0362) – This fund is used to account for funds seized as a result of enforcement action taken by the Commission.

USPS – Overpayments to Employees (9015) – This fund is used to account for funds recovered due to payroll overpayments to employees.

Savings Bond Fund (0901) - This fund is used to accumulate money withheld from the salaries of employees for the purpose of purchasing United States Savings Bonds. Bonds are purchased when an individual has accumulated a sufficient amount.

Deferred Compensation 401k (0942) – This fund is used to provide a temporary depository for fund pending transmittal, by electronic means, to the administrator of the state deferred compensation 401k program.

Correction Account - Direct Deposit (0980) – This fund is used to hold money prior to the ultimate disposition of funds to vendors, employees, other governmental entities, or other funds.

Bingo Cash Bonds (1002) – This fund is used to accumulate security funds for tax on gross rentals or the fee on prizes imposed under Chapter 2001, Section 514, Texas Occupation Code.

Lottery Retailer Security Fund (1003) – This fund is used to account for funds, provided by retailers that do not meet certain credit criteria during the licensing process, which are held as financial security to protect the State in the event the retailer is unable to settle its debt to the Commission during the collections process. The securities are typically in the form of a Certificate of Deposit, maintained at a bank and assigned to the Texas Lottery Commission.

Fund Financial Statements

The fund financial statements are similar to the financial statements presented in the previous model. The emphasis is on the major funds in either governmental or business-type categories. Due to the number of funds used by the Commission to account for its activities, management has decided to present all funds as major funds. Therefore, non-major funds will not be presented in the fund financial statements.

The major governmental funds in the fund financial statements are presented on a current financial resource and modified accrual basis of accounting. This presentation is deemed most appropriate to demonstrate (a) compliance with legal and covenant requirements; (b) the source and use of financial resources; and (c) how the Commission's actual experience conforms to the budget. Since the governmental fund statements are presented using a different measurement focus and basis of accounting than the government-wide statements' governmental column, a reconciliation is presented which explains the adjustments required to restate the fund-based financial statements to the governmental activities column in the government-wide financial statements. The fund financial statements are presented after the government-wide financial statements.

The Commission uses funds to report its financial position and the results of its operations. Fund accounting is designed to demonstrate legal compliance and to aid financial management by segregating transactions related to certain government functions or activities. A fund is a separate accounting entity with a self-balancing set of accounts.

BASIS OF ACCOUNTING, MEASUREMENT FOCUS AND FUND FINANCIAL STATEMENT PRESENTATION

The basis of accounting determines when revenues and expenditures or expenses are recognized in the accounts reported in the financial statements. The accounting and financial reporting treatment applied to a fund is determined by its measurement focus.

The governmental fund types that build the fund financial statements are accounted for using the modified accrual method basis of accounting. Under modified accrual accounting, revenues are recognized in the period in which they become both measurable and available to finance operations of the fiscal year or liquidate liabilities existing at fiscal year-end. The Commission considers receivables collected within sixty days after year-end to be available and recognizes them as revenues of the current year for Fund Financial Statements prepared on the modified accrual basis. Expenditures and other uses of financial resources are recognized when their related liability is incurred.

The governmental fund types included in the Statement of Net Assets and Statement of Activities are accounted for using the accrual basis of accounting. Under accrual accounting, revenues are recognized when earned and expenses are recognized at the time liabilities are incurred.

The proprietary funds are accounted for using the accrual basis of accounting. Under the accrual basis of accounting, revenues are recognized when earned and expenses are recognized at the time liabilities are incurred. As required under GASB 20, *Accounting and Financial Reporting for Proprietary Funds and Other Governmental Entities That Use Proprietary Fund Accounting*, the Commission will continue to apply all applicable GASB pronouncements, as well as the Financial Accounting Standards Board (FASB) Statements and Interpretations, the Accounting Principles Board (APB) Opinions, and Accounting Research Bulletins (ARBS) issued on or before November 30, 1989, that do not conflict with or contradict GASB pronouncements. The Commission has elected under GASB 20 to not apply FASB pronouncements issued after November 30, 1989, due to the governmental nature of the Commission's operations.

Proprietary funds distinguish operating from non-operating items. Operating revenues and expenses result from providing services or producing and delivering goods in connection with the proprietary funds' principal ongoing operations. Operating expenses for the enterprise funds include the cost of sales and services, administrative expenses, and depreciation on capital assets. Revenues and expenses not meeting this definition are reported as non-operating revenues and expenses.

Fiduciary funds are reported using the economic resources measurement focus.

Budgets and Budgetary Accounting

The budget is prepared biennially and represents appropriations authorized by the legislature and approved by the Governor (the General Appropriations Act).

Unencumbered appropriations are generally subject to lapse 60 days after the end of the fiscal year for which they were appropriated.

Assets, Liabilities, and Fund Balances/Net Assets

ASSETS

Cash and Cash Equivalents

For the purpose of the statement of cash flows, the Commission considers cash and cash equivalents to be cash in bank and cash held in State Treasury.

Allocation of Income

Revenues from instant and on-line lottery ticket sales and fees, net of retailer commissions and direct retailer prize payments, are deposited directly into an account in the Enterprise Fund (5025). From this account, prize payment reimbursements are made to a separate local bank account ("Lottery Prize Payment Account") to provide for prize payments. The Commission retains 12 percent of gross lottery revenues, subject to appropriation limitation, accruing from the sales of tickets for the payment of costs incurred in the operation and administration of the lottery operations, including not less than 5 percent for retailer commissions.

For fiscal year 2009, unspent administrative funds were transferred to the Foundation School Fund. Net proceeds will continue to be transferred to the Foundation School Fund during fiscal year 2010. Obligated amounts in the Lottery operations account at August 31, 2009 are included as Cash in State Treasury on the Lottery's balance sheet because the use of such funds is necessary to cover the Lottery's expenditures and prize payment obligations.

Accrued transfers in the amount of \$34,408,673.41 are recorded as "Due to Other Agencies" as of August 31, 2009. \$20,292,185.12 is due to General Revenue for unclaimed prizes and the balance is due to the Foundation School Fund (Fund 0193) for August sales and unspent administrative funds.

Investments

Investments are stated at fair value in accordance with GASB Statement 31 – Accounting and Financial Reporting for Certain Investments and for External Investment Pools. Investments are purchased to meet future installment payments to prize winners. The investments are shown at fair value and the related payable is reported at amortized cost. The net unrealized gain (loss) on investment securities, which is the difference between the fair value and the amortized cost, is reflected as Unrestricted-Net Assets in the "Combined Statement of Net Assets-Proprietary Funds".

Restricted Assets

Restricted Assets include monies or other resources restricted by legal or contractual requirements. These assets include proceeds held in a repurchase agreement for payment of lottery prizes and investments held by a third party to satisfy future lotto prizes.

Inventories

Inventories consist of instant game tickets on hand at year-end (held for sale) and consumable inventories. The instant ticket inventory, recorded as Merchandise Inventory, is carried at cost, as determined by the weighted average method. The consumable inventory is valued at cost, generally utilizing the last-in, first-out method. The consumption method of accounting is used to

account for the inventories that appear in the proprietary fund types. The cost of these items is expensed when the items are consumed.

Capital Assets

Assets with an initial individual cost equal to or greater than \$5,000.00 and an estimated useful life in excess of one year are capitalized. These assets are capitalized at cost or, if not purchased, at appraised fair value as of the date of acquisition. Purchases of assets by governmental funds are reported as expenditures. Depreciation is reported on all "exhaustible" assets. Assets are depreciated over the estimated useful life of the asset using the straight-line method.

All capital assets acquired by proprietary funds are reported at cost or estimated historical cost, if actual historical cost is not available. Donated assets are reported at fair value on the donation date. Depreciation is charged to operations over the estimated useful life of each asset, using the straight-line method.

Accounts Receivable - Other

The balance in Accounts Receivable – Other consists of amounts owed to the Commission by member states of the Mega Millions group on August 31, 2009 for their portion of fixed prizes in the amount of \$817,184.00.

LIABILITIES

Accounts Payable

Accounts Payable represents the liability for the value of assets or services received at the balance sheet date for which payment is pending.

Payroll Payable

Payroll Payable represents the liability for salaries and related payroll costs earned by employees at the balance sheet date for which payment is pending.

Employees' Compensable Leave Balances

GASB Statement No. 16, *Accounting for Compensated Absences*, establishes standards of accounting and reporting for compensated absences (vacation, unpaid overtime, and sick leave) by state and local governmental entities. GASB Statement No. 34 requires governments to report and disclose the portion of compensated absences that is due within one year of the statement date.

Annual leave, commonly referred to as vacation leave, and other compensated absences with similar characteristics is accrued as a liability as the benefits are earned by the employee, if both the employee's right to receive compensation is attributable to services already rendered and it is probable that the employer will compensate the employee for the benefits through paid time off or some other means, such as cash payments at termination or retirement. Employees accrue vacation time at a rate of 8 to 21 hours per month depending on years of employment. The maximum number of hours that can be carried forward to the next fiscal year ranges from 180 hours to 532 hours based on years of service.

Overtime, under the federal Fair Labor Standards Act (FLSA) and state laws, can be accumulated in lieu of immediate payment as compensatory leave (at 1.5 hours x overtime hours worked), for non-exempt, non-emergency employees to a maximum of 240 hours. All overtime exceeding 240 hours must be paid with the next regular payroll. At termination or death, all overtime balances must be paid in full. Unpaid overtime is included in the calculation of current and non-current liabilities for each employee since it may be used like compensatory time or be paid to the employee.

Compensatory leave is allowed for exempt employees not eligible for overtime pay. This leave is accumulated on an hour-for-hour basis and must be taken within one year from date earned or it lapses. There is no death or termination benefit for compensatory leave and it is non-transferable. Compensatory leave is reported as a current liability.

Sick leave is accrued at a rate of 8 hours per month with no limit on the amount that can be carried forward to the next fiscal year. Accumulated sick leave is not paid at employee termination, although an employee's estate may be paid for one-half of the accumulated sick leave to a maximum of 336 hours. An employee who retires based on service or a disability is entitled to service credit in the retirement system for unused sick leave on the last day of employment. The maximum amount of the Commission's contingent obligation for sick leave has not been determined. However, the probability of a material impact on agency operations in any given fiscal year is considered remote.

Liabilities Payable from Restricted Assets - Current

Lotto Texas and *Mega Millions* jackpots are payable in a lump sum or in annual installments. Prior to February 1997, the *Lotto Texas* prizes were paid in twenty installments. Beginning in February 1997, the players were given a choice at the time of purchase of receiving either a lump sum payment or twenty-five annual installments. *Mega Millions* jackpot prizes are paid in twenty-six annual installments, unless the lump sum option is selected by the player. The first installment is processed on the day the prize is claimed. The subsequent installments are funded with United States Guaranteed Securities purchased by the Texas Treasury Safekeeping Trust Company on the Commission's behalf, as are the installment payments for Weekly Grand, Twice as Grand, Weekly Bonus, Top Prize \$500,000, Deal or No Deal, Monthly Bonus, Win for Life, \$130,000 Bonus, Lone Star Millions, Set for Life, Super Set for Life, and Monthly Money.

The amortization of the discount of investments held for prizes payable is based on yields ranging from 1.03 percent to 9.36 percent and reflects interest rates earned by the investments held to fund the prizes payable. The prizes payable relating to annual installments consisted of the following at August 31, 2009:

	2009
Total Obligation	\$ 1,490,055,000.00
Less – unamortized discount	320,011,946.60
Total carrying amount	 1,170,043,053.40
Less – prizes payable within one year	180,521,000.00
Long-term prizes payable	\$ 989,522,053.40

The aggregate amount of prizes payable due in each of the five fiscal years following August 31, 2009 and 2008, and the total thereafter are as follows:

Aggregate Amount of Prizes Payable Business-Type Activities				
		Principal		Principal
		2009		2008
			2009 (Future Year 1)	\$ 176,895,000.00
2010 (Future Year 1)	\$	180,521,000.00	2010 (Future Year 2)	176,895,000.00
2011 (Future Year 2)		180,521,000.00	2011 (Future Year 3)	176,895,000.00
2012 (Future Year 3)		180,521,000.00	2012 (Future Year 4)	176,895,000.00
2013 (Future Year 4)		157,539,000.00	2013 (Future Year 5)	153,913,000.00
2014 (Future Year 5)		125,369,000.00	2014-2018	384,108,000.00
2015-2019		332,060,000.00	2019-2023	227,461,000.00
2020-2024		219,286,000.00	2024-2028	88,310,000.00
2025-2029		82,070,000.00	2029-2033	37,984,000.00
2030-2034		32,168,000.00		
Total Prizes Payable	\$	1,490,055,000.00		\$ 1,599,356,000.00

There were no prizes payable for the governmental activities, as of August 31, 2009 and 2008.

Unclaimed Prizes

In accordance with Subsection 466.408, of the State Lottery Act, the ticket holder forfeits prizes that remain unclaimed for 180 days after the on-line drawing date or 180 days after the close of an instant game. During fiscal year 2009, the Commission transferred a total of \$62,732,496.22 in unclaimed lottery prize winnings on a quarterly basis to the following agencies: The Comptroller of Public Accounts received \$52,732,496.22 for credit to the General Revenue Fund, and Department of State Health Services received \$10,000,000.00 for credit to the Multi-categorical Teaching Hospital Account.

FUND BALANCE/NET ASSETS

The difference between fund assets and liabilities is called "Net Assets" on the governmentwide, proprietary and fiduciary fund statements, and the difference between fund assets and liabilities on the governmental fund statements is called "Fund Balances".

Reservation of Fund Balances

Fund balances for governmental funds are classified as either reserved or undesignated in the fund financial statements. Reservations are legally restricted to a specific future use or not available for expenditure.

Reserved for Encumbrances

This represents commitments for the value of contracts awarded or assets ordered prior to year-end but not received as of that date. Encumbrances are not included with expenditures or liabilities. They represent current resources designated for specific expenditures in subsequent operating periods.

Unreserved/Undesignated:

This represents the unappropriated balance at year-end, which may be subject to lapse.

Invested In Capital Assets

Invested in capital assets consists of capital assets, net of accumulated depreciation and reduced by outstanding balances for bond, notes, and other debt that are attributed to the acquisition, construction, or improvement of those assets. No related debt was noted to affect net of debt. Net assets invested in capital assets at August 31, 2009, was \$758,312.25.

Restricted Net Assets

Restricted net assets result when constraints placed on net asset use are either externally imposed by creditors, grantors, contributors, and the like, or imposed by law through constitutional provision or enabling legislation.

Restricted Net Assets in the Proprietary Funds consist of the following:

	-007
Reserved for Pooled Bond Fund	\$ 5,000,000.00

Pooled Bond Fund

The Reserve for Pooled Bond Fund is established in accordance with the Texas Government Code, Chapter 466. Specifically, Texas Government Code, Section 466.156 authorizes the Executive Director of the Commission to establish a pooled bond fund from the collection of cash from each sales agent to be used to reimburse the State for losses to the State from the operation of the Commission's sales. As of August 31, 2009, the balance in the Pooled Bond Fund did not exceed the statutory cap of \$5 million.

Future Lotto Prizes

The Reserve for Future Lotto Prizes consists of accumulated balances from prior years resulting from an allocation of 2 percent of the Lotto Texas prize pool. As a result of a rule change effective April 23, 2006, there is no longer an allocation from the prize pool into the reserve fund. The fund may only be decreased by supplements to Lotto Texas prizes including jackpot amounts and guaranteed prizes. During fiscal year 2009, the balance in the reserve fund was depleted completely.

Unrestricted Net Assets

Unrestricted net assets consist of net assets which do not meet the definition of the two preceding categories. Unrestricted net assets often have constraints on resources, which are imposed by management, but can be removed or modified. Unrestricted net assets in the Proprietary Funds consist of the following:

2009

2009

Future Lottery Prizes	\$ 48,760,542.42
Unrestricted/Undesignated	\$ 16,623,022.67

Future Lottery Prizes

The Reserve for Future Lottery Prizes is used to account for the investments in Proprietary Funds (0895) and the difference between fair value and amortized cost.

Unrestricted/Undesignated:

This represents other balances at year-end, retained by the Commission for operational purposes.

INTERAGENCY TRANSACTIONS AND BALANCES

The Commission has the following type of transactions among funds:

Intergovernmental Payments: Legally required payments that are reported when incurred by the Commission.

Payments to Foundation School Fund during fiscal year 2009 were as follows:

	2009
Cash payments	\$1,000,405,304.03
Accrued payments at beginning of fiscal year	(15,100,230.75)
Amount paid from current year revenue	985,305,073.28
Accrued payments at end of fiscal year	14,116,488.29
Total Payments to Foundation School Fund	\$999,421,561.57

Payments to the Department of State Health Services for credit to the Multicategorical Teaching Hospital Account for unclaimed prizes during fiscal year 2009 were as follows:

	2009
Cash payments	\$10,000,000.00
Accrued payments at beginning of fiscal year	0.00
Amount paid from current year revenue	10,000,000.00
Accrued payments at end of fiscal year	0.00
Total Payments to Multicategorical Teaching	
Hospital	\$10,000,000.00

Payments to the Comptroller of Public Accounts for credit to the General Revenue Fund for unclaimed prizes during fiscal year 2009 were as follows:

	2009
Cash payments	\$33,088,651.99
Accrued payments at beginning of fiscal year	(648,340.89)
Amount paid from current year revenue	32,440,311.10
Accrued payments at end of fiscal year	20,292,185.12
Total Payments to the Comptroller of Public	
Accounts – General Revenue	\$52,732,496.22

REVENUES AND EXPENSES

Operating and Non-operating Revenues or Expenses

Operating revenues are those derived directly from the operation of lottery activities. Revenues arising from transactions peripheral to lottery activities, gains and losses, investment income, and other contributions are treated as non-operating revenues.

Operating expenses are those costs that are either directly connected to the operation of lottery activities or necessary for the maintenance of the business enterprise. Expenses incurred for non-operating properties or in the performance of activities not directly related to the basic business enterprise are categorized as non-operating.

Recognition of Revenue

Lottery revenues are primarily composed of revenues from instant and on-line lottery ticket sales and retailer fees. Instant ticket sales are recognized as revenue when settled with retailers. Ticket packs are considered settled on the earlier of the date when 70 percent of the low-tier prizes in the pack are validated or 45 days after the pack is activated by the retailer. On-line ticket sales are recognized as revenue when tickets are purchased by lottery players. Revenues from retailer license and application fees are recorded when licenses are granted.

Lottery revenues are used for payments of prizes and to pay costs incurred in the operation and administration of the Lottery, such costs being limited to 12 percent of gross lottery revenues, subject to appropriation limitation, accruing from the sales of tickets, including not less than 5 percent for retailer commissions. Any funds not used for these purposes are transferred to the Foundation School Fund of the State of Texas ("Foundation School Fund") at the end of each fiscal year.

Lottery Prizes

Prize expense for instant and on-line games is estimated as a function of sales based on the predetermined prize structure for each game.

Retailer Commissions

Retailers receive a commission of not less than 5 percent based on total ticket sales.

Retailer Bonuses

The Commission provides retailers additional compensation in the form of Retailer Bonuses for selling high tier prizes. The following table identifies the games offering a bonus option and the amount of the bonus.

Game	Bonus Structure
Lotto Texas	1% bonus of advertised jackpot, capped at \$500,000; retailer bonus is pari-mutuel.
Texas Two Step	1% bonus of advertised jackpot, capped at \$10,000; retailer bonus is pari-mutuel.
Cash Five	1% of the top-prize winning ticket, no maximum; retailer bonus is pari-mutuel
Mega Millions	1% bonus of advertised grand/jackpot portion won in Texas up to \$1,000,000. Retailer bonus is pari-mutuel.
Instant Games *	\$10,000 bonus on top-prize tickets of \$1,000,000 or higher

* Not all games offer high tier prizes of \$1,000,000 or more.

Lottery Operator Fees

The Lottery Operator received a fee of 2.6999 percent for fiscal year 2009, based on the total lottery tickets sold, as defined in Section 10.3 of the contract for Lottery Operations and Services, dated October 10, 2001. In addition to the operator, the Commission contracts for other goods and services in the ordinary course of business. Payments under such contracts are charged to expense as the goods and services are received.

Use of Estimates

The preparation of financial statements in conformity with accounting principles generally accepted in the United States of America requires management to make estimates and assumptions that affect the reported amounts of assets and liabilities and disclosure of contingent assets and liabilities at the date of the financial statements and the reported amounts of revenues and expenses during the reporting period. Actual results could differ from those estimates.

NOTE 2: Capital Assets

Assets are capitalized at cost or, if not purchased, at appraised fair value as of the date of acquisition. Based on the requirements of GASB Statement No. 34, depreciation is reported on all exhaustible assets. All capital assets acquired by proprietary funds or trust funds are reported at cost or estimated historical cost, if actual historical cost is not available.

The following schedules present the composition of the Commission's capital assets, adjustments, reclassifications, additions, and deletions during fiscal year 2009. The reclassifications column shows completed construction projects and transfers of capital assets between agencies, if any. The additions column includes current year purchases and depreciation. The deletions column shows assets removed during a fiscal year.

A summary of changes in Capital Assets and capitalization threshold and useful lives for the year ended August 31, 2009 is presented below:

			Fiscal Y	ear 200	19				
GOVERNMENTAL ACTIVITIES					PRIMARY	GOVERNMENT			
					Reclassification	15			
		Balance 9/1/2008	Adjustments	Completed CIP	Increase Int'agy Trans	Decrease Int'agy Trans	Additions	Deletions	Balance 8/31/2009
Depreciable Assets Furniture and Equipment Vehicle, Boats & Aircraft Other Assets	\$	43,626.94		-		-		- \$	43,626.94
Total Depreciable Assets at Historical Costs	\$	43,626.94	-	-	-	-	-	- \$	43,626.94
Less Accumulated Depreciation for: Furniture and Equipment Total Accumulated Depreciation	\$	(43,626.94)	-		-	<u> </u>	-	<u>\$ - \$</u> -	(43,626.94
Depreciable Assets, Net		-							-
Governmental Activities Capital Assets, Net	\$	-	-	-	-	-	-	\$-\$	-
BUSINESS-TYPE ACTIVITIES		Balance 9/1/2008	Adjustments	Completed	Reclassification	Decrease	Additions	Deletions	Balance
				CIF	Int'agy Trans	Int'agy Trans	Additions	Deletions	8/31/2009
				Cir	Int'agy Trans	Int'agy Trans	Additions	Deletions	8/31/2009
Depreciable Assets Furniture and Equipment Vehicle, Boats & Aircraft Other Assets	\$	5,828,207.27 32,706.57	-	- -	Int'agy Trans - -	Int'agy Trans - -	262,531.57 -	(275,586.53) \$ - \$	5,815,152.31
Furniture and Equipment Vehicle, Boats & Aircraft	\$.,	-	- - -	Int'agy Trans - -	Int'agy Trans - -	262,531.57	(275,586.53) \$ - \$	8/31/2009 5,815,152.31 32,706.57 5,847,858.88
Furniture and Equipment Vehicle, Boats & Aircraft Other Assets Total Depreciable Assets at Historical Costs Less Accumulated Depreciation for: Furniture and Equipment Vehicles, Boats & Aircraft		32,706.57	-	-	-		262,531.57	(275,586.53) \$ - \$ \$ (275,586.53) \$ 265,546.57 \$	5,815,152.31 32,706.57 5,847,858.88 (5,058,895.83
Furniture and Equipment Vehicle, Boats & Aircraft Other Assets Total Depreciable Assets at Historical Costs Less Accumulated Depreciation for: Furniture and Equipment	\$	32,706.57 5,860,913.84 (5,041,120.62)	-	-	-		262,531.57 - \$ 262,531.57 (283,321.78)	(275,586.53) \$ - \$ \$ (275,586.53) \$ 265,546.57 \$ - \$	5,815,152.31 32,706.57
Furniture and Equipment Vehicle, Boats & Aircraft Other Assets Total Depreciable Assets at Historical Costs Less Accumulated Depreciation for: Furniture and Equipment Vehicles, Boats & Aircraft Other Capital Assets	\$	32,706.57 5,860,913.84 (5,041,120.62) (28,753.24)	-	-	-	Intagy Trans - - - - - - - - - - -	262,531.57 - \$ 262,531.57 (283,321.78) (1,897.56)	(275,586,53) \$ - \$ \$ (275,586,53) \$ 265,546,57 \$ - \$ 265,546,57	5,815,152.31 32,706.57 5,847,858.88 (5,058,895.83 (30,650.80

The Capital Assets of the Commission are depreciated by using the Straight-Line Method. Capital Assets depreciable lives are established by the State's Property Accounting Division as follows:

Description	Life
Furniture and Equipment	3-10
Vehicles, Boats, & Aircraft	5-7
Leasehold Improvements	Life of the Lease

NOTE 3: Deposits, Investments, & Repurchase Agreements

The Commission's deposits are collateralized under a program administered by the Texas Treasury Safekeeping Trust Company. State law requires that all State funds administered by the Texas Treasury Safekeeping Trust Company deposited in financial institutions above the federally insured amounts be fully collateralized by the pledging of eligible securities valued at market excluding accrued interest to the state.

All securities pledged to the State must be held by a third-party bank domiciled in Texas; the Federal Reserve Bank of Dallas or one of its branches; or in the vault of the Texas Treasury Safekeeping Trust Company. The deposits in the Lottery Prize Payment account were fully collateralized at August 31, 2009.

Deposits of Cash in Bank

As of August 31, 2009, the carrying amounts of deposits was \$7,500.00 as presented below:

Governmental and Business-Type Activities	
CASH IN BANK - CARRYING VALUE	7,500.00
Total Cash in Bank	\$ 7,500.00
Proprietary Funds Current Assets Cash in Bank	7,500.00
Governmental Funds Current Assts Cash in Bank	, _
Total Cash in Bank	\$ 7,500.00

As of August 31, 2009, the total bank balance was as follows:

Governmental and Business Type Activities	\$6,897.14
---	------------

Investments

The Commission's investments consist of United States Government Securities (Treasury and REFCO Strips). These investments have been purchased to provide for the payment of the *Lotto Texas* and *Mega Millions* jackpot prizes that are payable annually to the winners over a nineteen-year, twenty-four year, or twenty-six year period, as well as the installment payments for several instant ticket games. All investments are held to maturity; therefore, fluctuations in market price have no effect on the ability of the Commission to meet installment payment obligations as they become due. The Commission's investments are held by the Texas Treasury Safekeeping Trust Company or its agent in the Texas Treasury Safekeeping Trust Company's name.

As of August 31, 2009, the fair value of investments is as presented below:

Governmental and Business-Type Activities	Fair Value
U.S. Government	
U.S. Treasury Strips	\$130,182,772.15
Resolution Funding Corporation Strips	1,088,620,823.67
Repurchase Agreement (Texas Safekeeping Trust Co.)	17,678,522.26
Total Investments	\$1,236,482,118.08

Investment Maturities (in Years)										
		Fair	Less			More				
Investment Type		Value	Than 1	1-5	6-10	Than 10				
U.S. Government Investments	\$	1,218,803,595.82	\$ 180,008,606.38	\$ 689,578,261.11	\$ 208,752,107.75	\$ 140,464,620.58				
Repurchase Agreement		17,678,522.26	17,678,522.26	-	-	-				
Total	\$	1,236,482,118.08	\$ 197,687,128.64	\$ 689,578,261.11	\$ 208,752,107.75	\$ 140,464,620.58				

Credit risk is the risk that an issuer or other counterparty to an investment will not fulfill its obligations. By rule, the Commission, through the Texas Treasury Safekeeping Trust Company, can only invest in U.S. Government Agency Obligations. These investments are explicitly guaranteed by the U.S. Government and therefore are not rated by nationally recognized statistical rating organizations.

Interest rate risk is the risk that the changes in interest rates will adversely affect the fair value of an investment. The Commission, through the Texas Treasury Safekeeping Trust Company, manages its exposure to fair value losses arising from increasing interest rates by limiting the modified duration of its investment portfolio.

Texas Lottery Commission					
Modified Duration Years					
U.S. Government –					
U.S. Treasury Strips	9.569				
Resolution Funding Corporation Strips	4.401				

Reverse Repurchase Agreements

At August 31, 2009, certain investments were subject to reverse repurchase agreements entered into by the Texas Treasury Safekeeping Trust Company. Such reverse repurchase agreements, which are permitted by statute, consist of sales of securities with a simultaneous agreement to repurchase them in the future at the same price plus a contract rate of interest. Proceeds are invested in securities that mature at or near the same date as the reverse repurchase agreement and the proceeds from those securities will be used to liquidate the agreement, resulting in a matched position and minimizing market risk because the Texas Treasury Safekeeping Trust Company will hold the securities to maturity and liquidate them at face value. The market value of securities underlying reverse repurchase agreements normally exceeds the cash received, providing a margin against decline in market value. If the re-purchaser defaults on the obligation to sell these securities to the Texas Treasury Safekeeping Trust Company or provide securities or cash of equal value, an economic loss could result equal to the difference between the face value and the market value plus accrued interest of the underlying securities. Any such loss incurred would be the responsibility of the Texas Treasury Safekeeping Trust Company rather than the Commission. To minimize the risk of such default, all securities backing the reverse repurchase agreements are held by the Federal Reserve Bank in the name of the Comptroller of Public Accounts, Treasury Operations. There were no significant violations of legal or contractual provisions during the year.

The amount of investments subject to reverse repurchase agreements at August 31, 2009, was approximately \$91,481,626.17, at book value. The fair value of the securities underlying these agreements at August 31, 2009, was approximately \$92,801,509.30.

NOTE 4: Summary of Long Term Liabilities

Changes in Long-Term Liabilities

During the year ended August 31, 2009, the following changes occurred in long-term liabilities.

Governmental Activities	Balance 09-01-2008	Additions	Deductions	Balance 08-31-2009	Amounts Due Within One Year
Compensable Leave	\$254,368.25	271,681.80	248,862.07	277,187.98	\$159,247.91
Total Governmental Activities	\$254,368.25	\$271,681.80	\$248,862.07	\$277,187.98	\$159,247.91

Year Ended August 31, 2009

Business-Type Activities	Balance 09-01-2008	Additions	Additions Deductions		Amounts Due Within One Year
Compensable Leave	\$2,086,012.58	2,083,998.60	2,027,773.78	2,142,237.40	\$1,209,461.76
Prizes Payable	\$1,348,008,394.82	80,934,779.49	150,461,687.11	1,278,481,487.20	\$288,959,433.80
Total Business-Type Activities	\$1,350,094,407,40	\$83,018,778.09	\$152.489.460.89	\$1,280,623,724.60	\$290,168,895.56

Employees' Compensable Leave

A state employee is entitled to be paid for all unused vacation time accrued, in the event of the employee's resignation, dismissal, or separation from State employment, provided the employee has had continuous employment with the State for six months. Expenditures for accumulated annual leave balances are recognized in the period paid or taken in governmental fund types. For these fund types, the liability for unpaid benefits is recorded in the Statement of Net Assets. An expense and liability for proprietary fund types are recorded in the proprietary funds as the benefits accrue to employees. No liability is recorded for non-vesting accumulating rights to receive sick pay benefits.

Long-Term Prizes Payable

Certain Lottery games provide prize winners the ability to receive winnings over time. Maturity of these prizes range from 1 year to 26 years. The Long-Term Prizes Payable balance represents future installments due to winners. These prizes are paid weekly, monthly, quarterly and annually. An expense and liability for proprietary fund types are recorded as the prizes are claimed.

NOTE 5: Operating Lease Obligations

The Commission leases its central office, which includes the lottery drawing studio and a claim center, a parking garage for the central office, and a warehouse/disaster recovery center in Austin. Also, ten claim centers and five regional offices throughout the State are under the terms of operating leases expiring at various dates through 2020. Rent expense for Charitable Bingo and Lottery operations under these and other leases amounted to \$4,875,072.50 in fiscal year 2009. These lease agreements generally do not require payment of taxes, insurance and maintenance by the Commission, except for utility costs directly attributable to computer equipment at the central office and utility and janitorial costs at some claim/regional centers. The Commission also leases office equipment under a month-to-month master-

operating lease negotiated by the Texas Facilities Commission. Generally, management expects that leases will be renewed or replaced by other leases in the normal course of business.

Future minimum lease rental payments under non-cancelable operating leases having an initial term of more than one year are as follows:

Year Ended August 31,	
2010	\$3,809,632.92
2011	2,461,298.90
2012	2,398,028.47
2013	2,364,721.24
2014	2,252,714.52
2015-2020	11,628,747.92
Total Minimum Future Lease Rental Payments	\$24,915,143.97

NOTE 6: Interfund Balances/Activities

Interfund services are sales and purchases of goods and services between funds for a price approximating their external exchange value. This activity is reported as revenues in seller funds and expenditures or expenses in purchaser funds. Unpaid amounts are reported as receivables and payables.

As of August 31, 2009, there were no Interfund payables or receivables.

NOTE 7: Employees Retirement Plans

The State of Texas has joint contributory retirement plans for substantially all of its employees. The Commission participates in the defined benefit pension plans administered by the Employees Retirement System of Texas (the "System"). Each participating employee contributes six percent (6%) of their annual salary to the plan and the State, on behalf of the Commission, contributes 6.45% of the employee's annual salary to the plan. The State's portion of the contribution is recognized by the Commission as revenue or additional appropriations, in addition to recognizing an equal and corresponding expenditure. For Fiscal Year 2009, the State's contribution totaled \$278,857.46.

Future pension costs are the liabilities of the System. The System does not account for each state agency separately. Annual financial reports prepared by the System include audited financial statements and actuarial assumptions and conclusions. The audited financial report for the Employees Retirement Plan is available by writing: Employees Retirement System of Texas, P. O. Box 13207, Austin, Texas 78711.

NOTE 8: Deferred Compensation

State employees may elect to defer a portion of their earnings for income tax and investment purposes pursuant to authority granted in TEX. GOV'T CODE ANN., Sec. 609.001. The plan available for employees complies with Internal Revenue Code 457 and is accounted for by the State in accordance with the provisions of GASB Statement No. 32 *Accounting and Financial Reporting for Internal Revenue Code Section 457 Deferred Compensation Plans.* The deferred compensation is not available to employees until termination, retirement, death, or unforeseeable emergency. Neither the State nor the Commission has any liability for losses under the plan.

The State also administers another plan: "TexaSaver", created in accordance with Internal Revenue Code Sec. 401(k). However, the assets of this plan do not belong to the State or the Commission. Accordingly, neither the State nor the Commission has a liability related to this plan.

NOTE 9: Continuance Subject to Review

Under the Texas Sunset Act, the Commission will be abolished effective September 1, 2013, unless continued by the 82nd Legislature as provided by the Act. If abolished, the Commission may continue until September 1, 2014 to close out its operations.

NOTE 10: Adjustments to Net Assets

During fiscal year 2009, adjustments were made that required the restatement of the amount in net assets as shown and discussed below:

- (a) Correction of an error from improperly recorded investment activity, which resulted in a misstated payables balance. The unrecorded activity caused improper recognition of other operating revenue.
- (b) Capital asset depreciation adjustment related to change of service date of asset. This change resulted in a decrease in depreciation expense in the prior period.

	Enterprise Funds
Net Assets August 31, 2008	\$120,495,370.45
Restatements:	
(a)	(34,394,568.89)
(b)	1,686.65
Net Restatements	(34,392,882.24)
Net Assets August 31, 2008, as Restated	\$ 86,102,488.21

NOTE 11: Segment Information

The Commission is not required to disclose segment information because information is already provided in the basic financial statements in the form of major individual enterprise funds.

NOTE 12: Concentration

The Commission entered into a contract (from October 10, 2001 through August 31, 2011) with a lottery operator as the sole provider of gaming systems, certain application control systems, instant ticket services and warehousing of lottery tickets to the Commission. The contract with the lottery operator represents a significant concentration of business with one vendor.

The following are pending lawsuits seeking monetary damages against the Commission. None of these pending cases is likely to result in a recovery against the Commission in a material amount, as "material" includes only amounts exceeding \$5,000,000 individually or in the aggregate.

1. James T. Jongebloed v. Texas Lottery Commission; Cause No. GN304825; In the 353rd District Court of Travis County Texas, was filed in 2004, seeking judicial review of an administrative contested case order denying the Petitioner's request for a refund of approximately \$40,000. The Attorney General has been notified of this litigation.

As of August 31, 2009, the Commission had no pending claims.

NOTE 14: Subsequent Events

On October 12, 2009, the Commission announced that an agreement in principle was reached between the *Mega Millions*® consortium and the Multi-State Lottery Association to allow for the sale of both *Mega Millions* and *Powerball*® tickets in all U.S. lottery jurisdictions. Texas is a member of *Mega Millions*, which is currently offered in 12 states. *Powerball* is currently available in 33 other lotteries (31 states plus the District of Columbia and U.S. Virgin Islands).

The Commission voted favorably on November 17, 2009 to publish proposed *Powerball* on-line game rules for public comment.

While no firm date has been set for the introduction of *Powerball* in Texas, sales could begin in early calendar year 2010. It is expected that the selling of *Powerball* tickets in Texas will generate incremental revenue growth for the Foundation School Fund; however, determination of the revenue impact is dependent on the start date.

NOTE 15: Risk Financing

In the regular course of business, the Commission is exposed to property and casualty loss, and workers' compensation claims. The Commission retains the risk to cover losses to which it may be exposed.

The Commission assumes substantially all risks with tort claims and liability claims due to the performance of its duties. Currently, there is no purchase of commercial insurance. The Commission also participates in the State Office of Risk Management's (SORM) Risk Management and Workers' Compensation Coverage Program. The Commission's assessment for fiscal year 2009 was \$29,472.12. The assessment covers workers' compensation and risk management costs.

The Commission's liabilities are reported when it is both probable that the loss has occurred and the amount of the loss can be reasonably estimated. Potential liabilities are re-evaluated periodically to consider settlements, frequency of claims, past experience and economic factors.

Changes in the balances of the Commission's claims liabilities during fiscal years 2008 and 2009 were as follows:

	Beginning of Fiscal Year Liability	Current Year Claims and Changes in Estimates	Claims Payments	Balance at Fiscal Year-End
2008	\$41,707.58	\$98,425.00	\$140,132.58	\$0.00
2009	\$0.00	\$0.00	\$0.00	\$0.00

This page intentionally left blank.

REQUIRED SUPPLEMENTARY INFORMATION OTHER THAN MD&A

This page intentionally left blank.

Texas Lottery Commission Budgetary Comparison Schedule - General Fund for the Fiscal Year Ended August 31, 2009 (Unaudited)

	GENERAL FUND								
	Budgetary	Amounts							
	Budget (Original)	Budget (Final)	Actual Amounts* (Budgetary Basis)	Variance with Budget					
REVENUES									
Legislative Appropriations:									
Original Appropriations	\$ 2,660,376.00	\$ 2,660,376.00	\$ 2,660,376.00	\$ -					
Additional Appropriations	634,304.00	584,966.45	631,104.26	46,137.81					
Licenses, Fees and Permits	12,771,000.00	12,771,000.00	12,334,670.88	(436,329.12)					
Other	-	-	65,103.97	65,103.97					
Total Revenues	16,065,680.00	16,016,342.45	15,691,255.11	(325,087.34)					
EXPENDITURES									
Salaries and Wages	2,569,889.00	2,569,889.00	2,121,753.77	448,135.23					
Payroll Related Costs	512,304.00	512,304.00	496,705.87	15,598.13					
Professional Fees and Services	44,500.00	44,500.00	13,999.75	30,500.25					
Travel	79,640.00	79,640.00	55,912.05	23,727.95					
Materials and Supplies	16,078.00	16,078.00	23,058.24	(6,980.24)					
Communication and Utilities	253.00	253.00	252.72	0.28					
Repairs and Maintenance	4,306.00	4,306.00	5,849.60	(1,543.60)					
Rentals and Leases	8,904.00	8,904.00	8,611.11	292.89					
Printing and Reproduction	1,000.00	1,000.00	8.91	991.09					
Other Expenditures	30,606.00	30,606.00	13,672.74	16,933.26					
Appropriations Lapsed	-	-	619,175.91	(619,175.91)					
Intergovernmental Allocations	12,771,000.00	12,771,000.00	12,295,035.72	475,964.28					
Total Expenditures/Expenses	16,038,480.00	16,038,480.00	15,654,036.39	384,443.61					
Excess (Deficiency) of Revenues									
Over Expenditures	27,200.00	(22,137.55)	37,218.72	59,356.27					
FUND FINANCIAL STATEMENT-FUND BALANCES									
Fund Balances, Beginning of Year	643,203.29	643,203.29	643,203.29						
Fund Balances, August 31, 2009	\$ 670,403.29	\$ 621,065.74	\$ 680,422.01	\$ 59,356.27					

* Actual amounts reflect expenditures paid in Fiscal Year 2009 regardless of budget appropriation year.

RECONCILIATION OF BUDGETARY BASIS TO GAAP

Total Governmental Funds Balance		\$ 680,422.01
Amounts reported for governmental activities in the statement of net assets are different because:		
Capital assets used in governmental activities are not financial resources and therefore are not reported in the fund. These assets consist of:		
Furniture and equipment Accumulated depreciation Total Capital Assets	43,626.94 (43,626.94)	-
Some liabilities are not due and payable in the current period and therefore are not reported in the fund. Those liabilities consist of:		
Employee compensable leave Total long-term liabilities	(277,187.98)	 (277,187.98)
Net Assets of Governmental Activities		\$ 403,234.03

OTHER SUPPLEMENTARY INFORMATION – COMBINING FINANCIAL STATEMENTS

This page intentionally left blank.

Texas Lottery Commission Combining Statement of Changes in Assets and Liabilities -Agency Funds For the Fiscal Year Ended August 31, 2009

		Beginning Balance		4.3.3%*.	_	N. 1 4	Ending Balance		
UNAPPROPRIATED RECEIPTS	Septe	ember 1, 2008		Additions		Deductions	Aug	ust 31, 2009	
Child Support Employee Deduct (0807) Fund 8070									
ASSETS									
Current									
Cash in State Treasury	\$	-	\$	5,325.91	\$	269.40	\$	5,056.51	
Total Assets	\$	-	\$	5,325.91	\$	269.40	\$	5,056.51	
LIABILITIES									
Current									
Funds Held for Others	\$	-	\$	5,325.91	\$	269.40	\$	5,056.51	
Total Liabilities	\$	-	\$	5,325.91	\$	269.40	\$	5,056.51	
Suspense Fund Seized Funds (0900) U/F (0362)									
ASSETS									
Current									
Cash in State Treasury	\$	24,136.28	\$	48,272.56	\$	72,408.84	\$	-	
Total Assets	\$	24,136.28	\$	48,272.56	\$	72,408.84	\$	-	
LIABILITIES Current									
Funds Held for Others	\$	24,136.28	\$	48,272.56	\$	72,408.84	\$		
Total Liabilities	\$	24,136.28	\$	48,272.56	\$	72,408.84	\$		
	Ψ	24,150.20	Ψ	40,272.50	Ψ	72,400.04	Ψ		
Suspense Fund (0900) U/F (0900)									
ASSETS									
Current									
Cash in State Treasury	\$	-	\$	980.17	\$	980.17	\$		
Fotal Assets	\$	-	\$	980.17	\$	980.17	\$	-	
	-			,		,,,,,,	-		
LIABILITIES									
Current									
Funds Held for Others	\$	-	\$	980.17	\$	980.17	\$	-	
Total Liabilities	\$	-	\$	980.17	\$	980.17	\$	-	
USPS - Overpayments to Employees (0900) U/F (9015)									
ASSETS									
Current									
Cash in State Treasury	\$	-	\$	96.07	\$	96.07	\$	-	
Total Assets	\$	-	\$	96.07	\$	96.07	\$	-	
LIABILITIES									
Current	¢		<i>•</i>	0.6.07	¢	0.6.07	¢		
Funds Held for Others	\$	-	\$	96.07	\$	96.07	\$	-	
Total Liabilities	\$	-	\$	96.07	\$	96.07	\$	-	
Warrant Hold Offset (0900) U/F (9016)									
ASSETS									
Current	¢		¢	21 440 07	¢	21 440 07	¢		
Cash in State Treasury Total Assets	\$ \$		<u>\$</u> \$	31,440.07	\$	31,440.07 31,440.07	<u>\$</u> \$	-	
Total Assets	¢	-	ş	31,440.07	¢	31,440.07	¢	-	
LIABILITIES									
Current									
Funds Held for Others	¢		¢	31,440.07	¢	31,440.07	¢		
Funds Herd for Others	\$		\$	31,440.07	\$	31,440.07	\$	-	
Iotal Elabilities	φ	-	æ	51,440.07	φ	51,440.07	φ	-	
Savings Bond Fund (0901) U/F (0901)									
ASSETS									
Current									
Cash in State Treasury	\$	375.00	s	3,825.00	\$	3,875.00	\$	325.00	
Fotal Assets	\$	375.00	\$	3,825.00	\$	3,875.00	\$	325.00	
	-	272100	-	2,520.00		2,575100	-	520.00	
IABILITIES									
Current									
Funds Held for Others	\$	375.00	\$	3,825.00	\$	3,875.00	\$	325.00	
Total Liabilities	\$	375.00	\$	3,825.00	\$	3,875.00	\$	325.00	
				,	<u> </u>	1	<u> </u>		

Texas Lottery Commission Combining Statement of Changes in Assets and Liabilities -Agency Funds For the Fiscal Year Ended August 31, 2009

]	eginning Balance mber 1, 2008		Additions		Deductions	Ending Balance August 31, 2009		
Deferred Compensation 401K (0942) U/F (0942)	Septe		Trantonis			beddenons			
ASSETS									
Current Cash in State Treasury	\$		\$	578,857.75	\$	578,857.75	\$		
Other Receivables	Ф	-	э	630,273.97	¢	630,273.97	\$	-	
Total Assets	\$	-	\$	1,209,131.72	\$	1,209,131.72	\$	-	
LIABILITIES									
Current									
Funds Held for Others	\$	-	\$	630,273.97	\$	630,273.97	\$	-	
Total Liabilities	\$	-	\$	630,273.97	\$	630,273.97	\$	-	
Correction Account - Direct Deposit (0980) U/F (0980) ASSETS Current									
Cash in State Treasury	\$		\$	3,304.80	\$	3,304.80	\$	-	
Total Assets	\$	-	\$	3,304.80	\$	3,304.80	\$	-	
LIABILITIES									
Current									
Funds Held for Others Total Liabilities	<u>\$</u> \$	-	\$ \$	3,304.80	<u>\$</u> \$	3,304.80	\$ \$	-	
USPS - Direct Deposit Return Money (0980) U/F (9014			-		-		-		
ASSETS	_								
Current									
Cash in State Treasury	\$	-	\$	8,618.47	\$	8,618.47	\$	-	
Total Assets	\$	-	\$	8,618.47	\$	8,618.47	\$	-	
LIABILITIES									
Current	¢		¢	0 (10 47	¢	9 (19 47	¢		
Funds Held for Others	\$	-	\$	8,618.47	\$	8,618.47	\$	-	
Total Liabilities	\$	-	\$	8,618.47	\$	8,618.47	\$	-	
Bingo Cash Bonds (0001) Fund (1002) ASSETS Current									
Cash in State Treasury	\$	-	\$	99,504.45	\$	99,504.45	\$	-	
Total Assets	\$	-	\$	99,504.45	\$	99,504.45	\$	-	
LIABILITIES Current									
Funds Held for Others	\$	-	\$	99,504.45	\$	99,504.45	\$	-	
Total Liabilities	\$	-	\$	99,504.45	\$	99,504.45	\$	-	
Lottery Retailer Security Fund (1000) Fund (1003) ASSETS Current									
Cash in State Treasury	\$	-	\$	-	\$	-	\$	-	
Other Current Assets		-		950,000.00		-		950,000.00	
Total Assets	\$	-	\$	950,000.00	\$	-	\$	950,000.00	
LIABILITIES									
Current									
Funds Held for Others Total Liabilities	\$ \$	-	\$ \$	950,000.00 950,000.00	\$ \$	-	\$ \$	950,000.00 950,000.00	
Totals - All Agency Funds	<u>ې</u>		φ	930,000.00				930,000.00	
ASSETS									
Current Cash in State Treasury	\$	24,511.28	\$	780,225.25	\$	799,355.02	\$	5,381.51	
Receivables:	ć		-		-		-	2,201.01	
Other Other Current Assets		-		630,273.97 950,000.00		630,273.97		- 950,000.00	
Total Assets	\$	24,511.28	\$	2,360,499.22	\$	1,429,628.99	\$	955,381.51	
LIABILITIES									
Current Funds Held for Others		24,511.28		1,781,641.47		850,771.24		955,381.51	
	\$	24,511.28	\$	1,781,641.47	\$	850,771.24	\$	955,381.51	
Total Liabilities									

COMPLIANCE SECTION – INDEPENDENT AUDITOR'S REPORT

This page intentionally left blank.



REPORT ON INTERNAL CONTROL OVER FINANCIAL REPORTING AND ON COMPLIANCE AND OTHER MATTERS BASED ON AN AUDIT OF FINANCIAL STATEMENTS PERFORMED IN ACCORDANCE WITH *GOVERNMENT AUDITING STANDARDS*

To the Board of Commissioners of the Texas Lottery Commission:

We have audited the financial statements of the governmental activities, the business-type activities, each major fund, and the aggregate remaining fund information of the Texas Lottery Commission (the "Commission"), as of and for the year ended August 31, 2009, which collectively comprise the Commission's basic financial statements and have issued our report thereon dated December 15, 2009. We conducted our audit in accordance with auditing standards generally accepted in the United States of America and the standards applicable to financial audits contained in *Government Auditing Standards*, issued by the Comptroller General of the United States.

Internal Control Over Financial Reporting

In planning and performing our audit, we considered the Commission's internal control over financial reporting as a basis for designing our auditing procedures for the purpose of expressing our opinions on the financial statements, but not for the purpose of expressing an opinion on the effectiveness of the Commission's internal control over financial reporting. Accordingly, we do not express an opinion on the effectiveness of the Commission's internal control over financial control over financial reporting.

Our consideration of internal control over financial reporting was for the limited purpose described in the preceding paragraph and would not necessarily identify all deficiencies in internal control over financial reporting that might be significant deficiencies or material weaknesses. However, as discussed below, we identified certain deficiencies in internal control over financial reporting that we consider to be significant deficiencies.

Affiliated Companies ML&R PERSONNEL SOLUTIONS LLC "The Resource for Direct Hire & Project Staffing"

ML&R WEALTH MANAGEMENT LLC* "A Registered Investment Advisor" * This firm is not a CPA firm A control deficiency exists when the design or operation of a control does not allow management or employees, in the normal course of performing their assigned functions, to prevent or detect misstatements on a timely basis. A significant deficiency is a control deficiency, or combination of control deficiencies, that adversely affects the Commission's ability to initiate, authorize, record, process, or report financial data reliably in accordance with generally accepted accounting principles such that there is more than a remote likelihood that a misstatement of the Commission's financial statements that is more than inconsequential will not be prevented or detected by the Commission's internal control. We consider the deficiencies described in the accompanying Schedule of Findings and Responses to be significant deficiencies in internal control over financial reporting.

A material weakness is a significant deficiency, or combination of significant deficiencies, that results in more than a remote likelihood that a material misstatement of the financial statements will not be prevented or detected by the Commission's internal control.

Our consideration of internal control over financial reporting was for the limited purpose described in the first paragraph of this section and would not necessarily identify all deficiencies in internal control that might be significant deficiencies or material weaknesses. However, we believe that none of the significant deficiencies described in the accompanying Schedule of Findings and Responses is a material weakness.

Compliance and Other Matters

As part of obtaining reasonable assurance about whether the Commission's financial statements are free of material misstatement, we performed tests of its compliance with certain provisions of laws, regulations, contracts, and grant agreements, noncompliance with which could have a direct and material effect on the determination of financial statement amounts. However, providing an opinion on compliance with those provisions was not an objective of our audit, and accordingly, we do not express such an opinion. The results of our tests disclosed no instances of noncompliance or other matters that are required to be reported under *Government Auditing Standards*.

We noted certain matters that we reported to management of the Commission in a separate letter dated December 15, 2009.

The Commission's written responses to the findings identified in our audit are described in the accompanying Schedule of Findings and Responses and have not been subjected to the audit procedures applied in the audit of the financial statements and, accordingly, we express no opinion on them.

This report is intended solely for the information and use of the Board of Commissioners, management, and other regulatory bodies and is not intended to be and should not be used by anyone other than these specified parties. However, this report is a matter of public record and its distribution is not limited.

maxwell Joche+ Aitter LLP December 15, 2009

SCHEDULE OF FINDINGS AND RESPONSES

Instant Tickets Prizes Payable Reconciliation

The Commission accumulates prizes payable unrelated to investment purchases, which is included in the current portion of "payable from restricted assets" in its financial statements. Although the aggregate prizes payable balance of approximately \$108 million was significant to the financial statements at August 31, 2009, management does not have a process in place to perform a general ledger reconciliation of instant tickets prizes payable, which represents approximately 48% of the overall balance. The primary transactions which affect the instant tickets prizes payable accounts are i) recognition of prize expense and ii) validations of winning tickets. While we expect the endeavor to be time consuming due to the volume of instant ticket games, this information is readily available. Management should develop a reconciliation procedure to be performed periodically as the recording of instant tickets prizes payable represents a major process in the daily activities of the Office of the Controller and the balance is significant to the financial statements as a whole.

Commission's response:

Management concurs with the recommendation. Management will implement a periodic reconciliation of instant ticket prizes payable by game.

Reconciliation of Certain Investment Activity

During the year ended August 31, 2009, the Office of the Controller determined that the Commission had either not recorded or improperly recorded certain investment activity in the internal general ledger as well as the Uniform State Accounting System ("USAS"), resulting in misstated cash and payable balances. Errors posted in USAS may ultimately affect the general ledger since the two systems must balance and, if there is an unknown difference, the Commission may adjust the wrong system leading to incorrect balances in both. After further research, the Office of the Controller determined that certain of these errors could be corrected currently, while approximately \$34 million related to the year ended August 31, 2008. Had the Commission performed periodic reconciliations of i) its cash activity per the investment reports to the general ledger and ii) its general ledger to USAS, these errors would have been discovered and corrected on a timely basis and there would be no need for this restatement of the financial statements as of and for the year ended August 31, 2008. We recommend that management implement quarterly reconciliation processes between the internal accounting system/USAS and investment activity reports provided by its agent to address these issues.

Commission's response:

Management concurs with the recommendation. Management has implemented quarterly reconciliation processes between its internal accounting system/USAS and investment activity reports provided by its agent.

This page intentionally left blank.





Texas Lottery Commission P. O. Box 16630 Austin, Texas 78761-6630 Phone (512) 344-5000 FAX (512) 478-3682 www.txlottery.org